Number: MB-820 Passing Score: 800 Time Limit: 120 File Version: 4.0

Exam Code: MB-820

Exam Name: Microsoft Dynamics 365 Business Central Developer



Exam A

QUESTION 1

DRAG DROP

A company plans to deploy Business Central.

The company has the following deployment requirements:

- * Use the company hardware architecture to run the deployment.
- * Use sandbox environments to develop extensions.
- * Allow tenants to connect to Shopify with the standard connector.
- * Use Microsoft Power Automate to create a workflow that calls a business event.

You need to identify the deployment type for each requirement.

Which deployment types should you use? To answer, move the appropriate deployment types to the correct requirements. You may use each deployment type once, more than once, or not at all.

Select and Place:

Deployment types		Deployment requirements	
On-premises	Online	Requirement	Deployment type
		Run on the company hardware.	
		Use sandbox environments for extensions.	
		Allow connection to Shopify.	
		Greate a workflow.	
		Gum Seate a workflow.	
orrect Answer:		_	
Deployment types		Deployment requirements	
On-premises	Online	Requirement	Deployment type
On-premises	Online	Requirement Run on the company hardware.	On-premises
On-premises	Online		providence of the second
On-premises	Online	Run on the company hardware.	On-premises

Section:

Explanation:

QUESTION 2

DRAG DROP

A company is examining Connect apps and Add-on apps for use with Business Central.

You need to describe the development language requirements for Connect apps and Add-on apps.

How should you describe the app language requirements? To answer, move the appropriate app types to the correct descriptions. You may use each app type once, more than once, or not at all. You may need to move the split bar between panes or scroll to view content.

NOTE: Each correct selection is worth one point.

Select and Place:

App types	Connect app and Ad	d-on app descriptions
Add-on app Connec	арр	Description App type
		Developed by using any coding language
		Developed by using AL language in Visual Studio Code
Correct Answer:		
App types	Connect app and Ad	d-on app descriptions
	Connect app and Ad	Description App type
Correct Answer: App types	Connect app and Ad	

Explanation:

QUESTION 3

DRAG DROP

A company is implementing Business Central.

In the per-tenant extension, TableA Header and TableA Line are document tables, and TableB Header and TableB Line are document history tables.

The company requires that the resulting dataset of query objects contain the following records:

* All records from TableA Header even if no matching record value exists in the linked TableA Line

Link data items

* Records from TableB Header where a match is found in the linked TableB Line field

You need to configure the linked data item to generate the required dataset.

Which SqlJoinType should you use? To answer, move the appropriate SqUoinTypes to the correct dataset requirements. You may use each SqlJoinType once, more than once, or not at all. You may need to move the split bar between panes or scroll to view content.

Select and Place: SqlJoinTypes

CrossJoin		Dataset requirement	SqlJoinType
InnerJoin		Include all records from TableA Header.	
		Include only matched records from TableB Header.	
LeftOuterJoin			
RightOuterJoin			
rrect Answer: qUoinTypes	Link data items		
aljointypes			
discuit, March	Link data items		
CrossJoin	Link data items	Dataset requirement	SqlJoinType
	Link data items	Dataset requirement Include all records from TableA Header.	SqlJoinType LeftOuterJoin
	*		
		Include all records from TableA Header.	LeftOuterJoin
		Include all records from TableA Header.	LeftOuterJoin

Section:

Explanation:

QUESTION 4

HOTSPOT

A company has a page named New Job Status connected to a source table named Job. The page has an action named Item Ledger Entries. The company requires the following changes to the page:

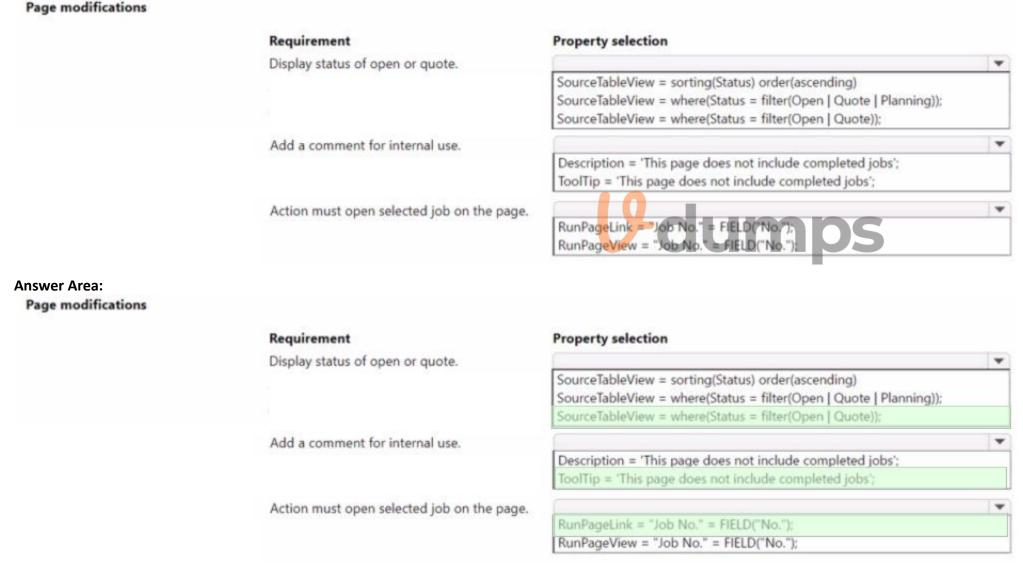
- * Filter the page to display only jobs with open or quote status.
- * Add the following comment for internal use: This page does not include completed jobs.
- * Item Ledger Entries action must open the selected job on the page and display it in the UI for users to modify.

You need to select the property selections to use for each requirement.

Which property selections should you use? To answer, select the appropriate options in the answer area.

NOTE: Each correct selection is worth one point.

Hot Area:



Section:

Explanation:

QUESTION 5

A company plans to meet new regulatory requirements.

The regulator has issued new tax tiers.

You need to update the base application table by using a table extension.

Which table field property can you change?

- A. CalcFormula
- B. DecimalPlaces
- C. BlankZero
- D. AutoFormatType

Correct Answer: B

Section:

Explanation:

When updating the base application table using a table extension in Microsoft Dynamics 365 Business Central, certain properties of table fields can be modified to meet new requirements, such as regulatory changes. The DecimalPlaces property (B) is one such property that can be adjusted in a table extension. This property determines the number of decimal places that are displayed and stored for decimal fields in the table. Adjusting the DecimalPlaces property can be particularly useful when dealing with financial data and tax calculations that require precision to meet new tax tiers set by a regulator. It's important to note that not all properties can be modified in a table extension; for example, the CalcFormula property (A) cannot be changed as it affects how the field's value is calculated, which could have significant implications on the base application's logic.

QUESTION 6

HOTSPOT

You have the following XML file sample for the Items list:

```
<Ttems>
<Item No="1000">

<Description>Table</Description>
</Item>
<Item No="1001">

<Description>Chair</Description>
</Item>
<Item No="1002">

<Description>Sofa</Description>
</Item>
</Item>
</Item>
```

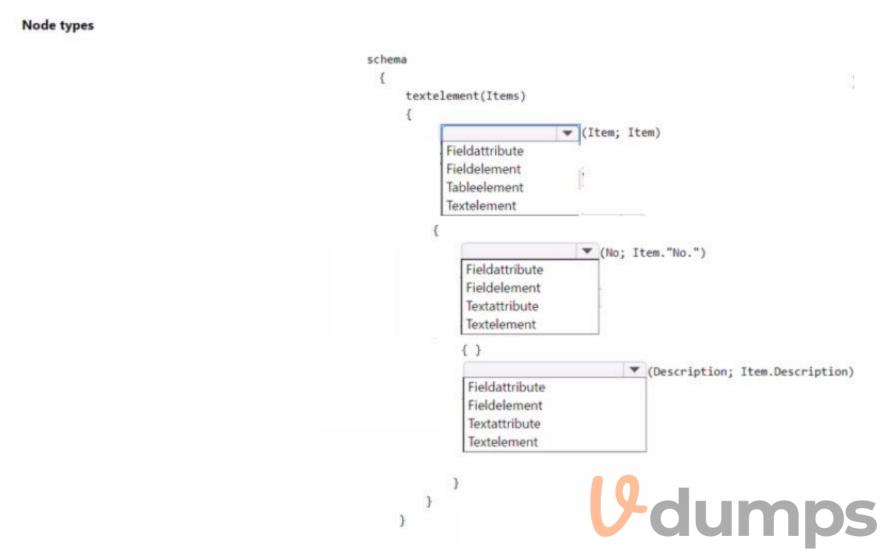


You plan to create the next XML file by using an XMLport object.

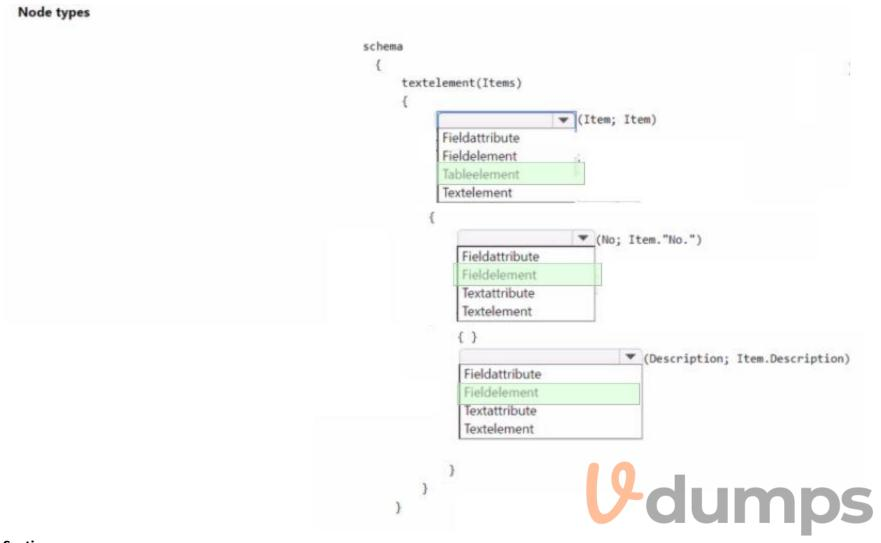
You need to complete the code segment to export the file in the required format

How should you complete the code segment? To answer, select the appropriate options in the answer area.

Hot Area:



Answer Area:



Explanation:

QUESTION 7

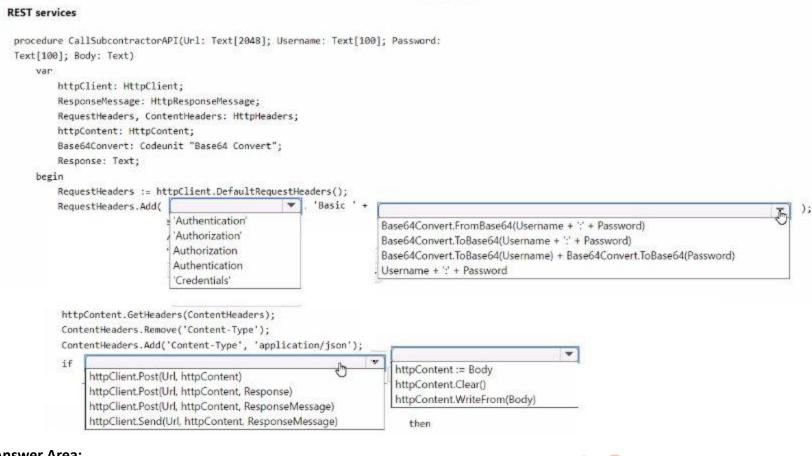
HOTSPOT

You need to write the code to call the subcontractor's REST API.

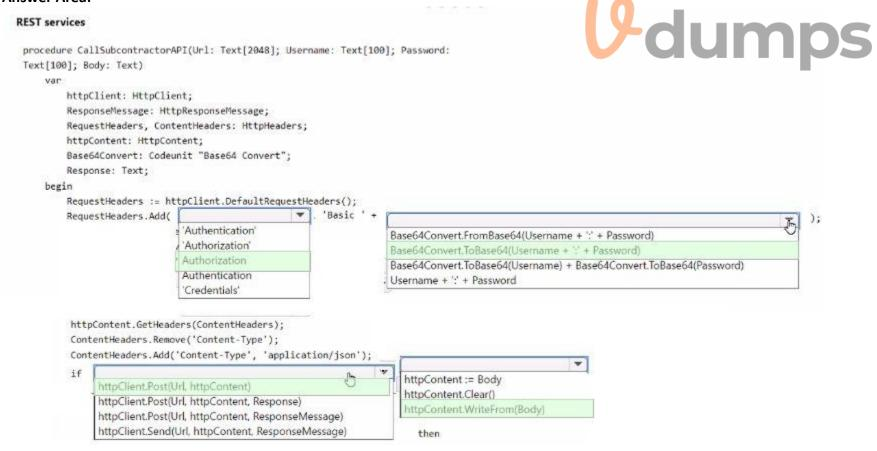
How should you complete the code segment? To answer, select the appropriate options in the answer area.

NOTE: Each correct selection is worth one point.

Hot Area:



Answer Area:



Section:

Explanation:

QUESTION 8

You are developing an app that will be published to Microsoft AppSource.

The app requires code analyzers to enforce some rules. You plan to add the analyzers to the settings.json file.

You need to activate the analyzers for the project.

Which three code analyzers should you activate to develop the app for AppSource? Each correct answer presents part of the solution

NOTE: Each correct selection is worth one point.

- A. CodeCop
- B. UlCop
- C. a custom rule set
- D. PerTenantExtensionCop
- E. AppSourceCop

Correct Answer: A, D, E

Section:

Explanation:

When developing an app for Microsoft AppSource, it is crucial to adhere to specific guidelines and standards to ensure compatibility and compliance. The three code analyzers you should activate are:

CodeCop (A): This is the default analyzer for AL language extensions. It enforces the AL Coding Guidelines, ensuring that the code follows best practices for readability, maintainability, and performance. It checks for a wide range of issues, from syntax errors to best practice violations, making it essential for any AL development.

PerTenantExtensionCop (D): This analyzer is specifically designed for extensions that are intended to be installed for individual tenants. It includes rules that ensure the extension does not interfere with the per-tenant customizations and adheres to the guidelines for extensions that can be safely installed and uninstalled without affecting the underlying application.

AppSourceCop (E): This analyzer is tailored for extensions that are intended for publication on Microsoft AppSource. It enforces additional rules that are specific to AppSource submissions, such as checking for the use of reserved object ranges and ensuring that all prerequisite dependencies are correctly declared. This is crucial for ensuring that your app meets all the requirements for listing on AppSource.

By activating these three analyzers, developers can ensure their app adheres to the standards required for AppSource, as well as maintain high code quality and compatibility with Business Central.

dumps

QUESTION 9

You are developing an app.

You plan to publish the app to Microsoft AppSource.

You need to assign an object range for the app.

Which object range should you use?

- A. custom object within the range 50000 to 59999
- B. custom object within the range 50000 to 99999
- C. divided by countries and use specific a country within the range 100000 to 999999
- D. an object range within the range of 7000000 to 74999999 that is requested from Microsoft
- E. free object within the standard range 1 to 49999

Correct Answer: D

Section:

Explanation:

When developing an app for Microsoft AppSource, it is essential to use an object range that is specifically designated by Microsoft to avoid conflicts with other apps and the base application. The correct object range to use is: An object range within the range of 70000000 to 74999999 that is requested from Microsoft (D): This range is reserved for AppSource apps. Developers need to request this range from Microsoft to ensure that the objects used in their extension do not conflict with those used by other extensions or by the base application. Using this reserved range helps maintain the integrity and compatibility of extensions published on AppSource. It's important to note that the other ranges mentioned (A, B, C, and E) are not suitable for apps intended for AppSource. Ranges 50000 to 59999 and 50000 to 99999 are typically reserved for per-tenant customizations or partner solutions, not for distribution on AppSource. The standard range 1 to 49999 is reserved for the base application objects, and using an object range divided by countries (C) is not a standard practice for AppSource apps.

QUESTION 10

A company is deploying Business Central on-premises.

The company plans to use a single-tenant deployment architecture.

You need to describe how the data is stored and how the Business Central Server is configured.

In which two ways should you describe the single-tenant architecture? Each correct answer presents a complete solution.

NOTE: Each correct selection is worth one point.

- A. Each customer has their own Business Central Server.
- B. The application and the business data are stored in the same database.
- C. Multiple customers share a single Business Central Server.
- D. The application and business data are stored in separate databases.
- E. Multiple customers share multiple Business Central Server instances.

Correct Answer: B, D

Section:

Explanation:

In a single-tenant deployment architecture of Business Central on-premises, the following characteristics describe how the data is stored and how the Business Central Server is configured:

The application and the business data are stored in the same database (B): In a single-tenant architecture, each tenant (which typically corresponds to a single customer) has its own dedicated database. This database contains both the application objects (such as pages, reports, codeunits, etc.) and the business data (such as customer, vendor, and transaction records). This setup ensures that each tenant's data is isolated and can be managed independently.

The application and business data are stored in separate databases (D): While (B) is a characteristic of a single-tenant deployment, it's important to clarify that in some configurations, the application objects can be stored in a separate database from the business data. This approach can be used for easier maintenance and upgrades of the application code without affecting the business data. However, each tenant still has its own set of databases, maintaining the single-tenancy model.

The other options provided do not accurately describe a single-tenant architecture:

Each customer has their own Business Central Server (A): This statement might be misleading. In a single-tenant deployment, while each customer has their own database, they do not necessarily have their own Business Central Server instance. Multiple databases (tenants) can be hosted on a single server instance, although they are not shared across customers.

Multiple customers share a single Business Central Server (C) and Multiple customers share multiple Business Central Server instances (E): These options describe a multi-tenant architecture rather than a single-tenant one. In a multi-tenant setup, multiple customers (tenants) can share the same server instance and even the same application database, with data isolation ensured at the application level.

QUESTION 11

DRAG DROP

A company has the following custom permission set:

```
permissionset 50000 "Sales Person Permission Set"
{
    Assignable = false;
    Caption = 'Sales Person Permission Set';

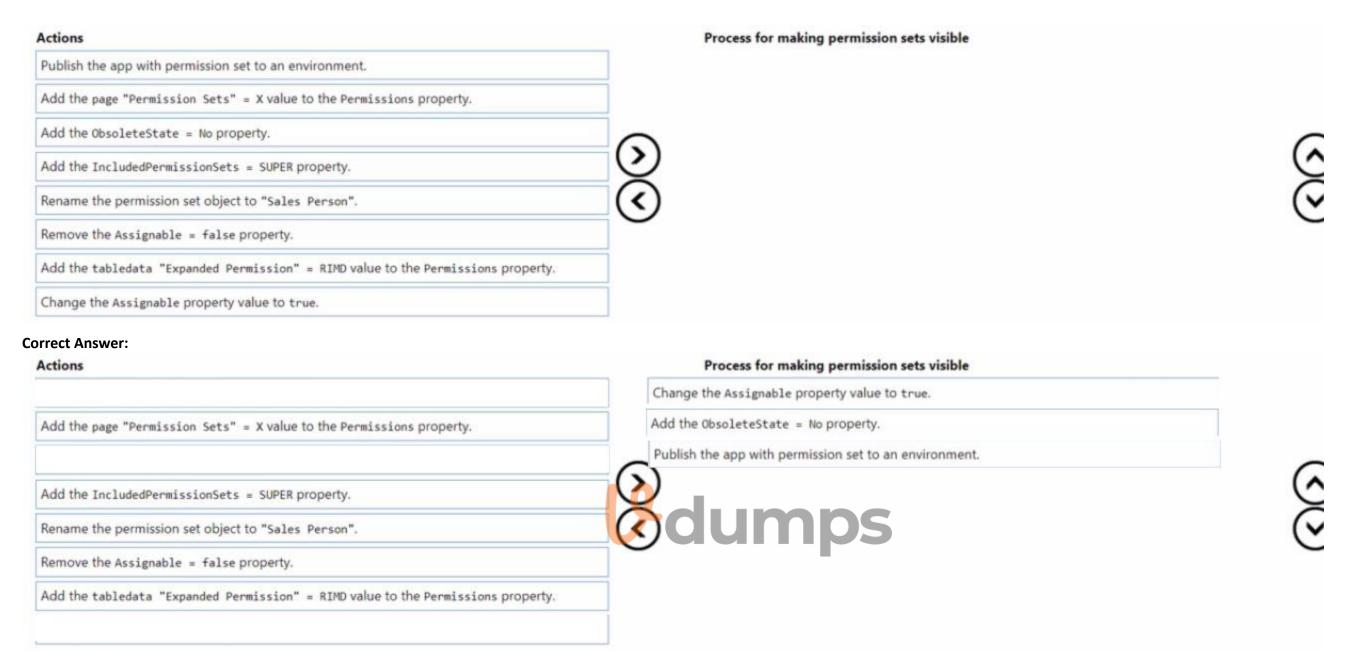
    Permissions =
        tabledata Customer = RIMD,
        tabledata "Payment Terms" = RMD,
        tabledata Currency = RM,
        tabledata "Sales Header" = RIM,
        tabledata "Sales Line" = RIMD;
}
```

You need to make the permission set visible on the Permission Sets page.

Which three actions should you perform in sequence? To answer, move the appropriate actions from the list of actions to the answer area and arrange them in the correct order.

NOTE: More than one order of answer choices is correct. You will receive credit for any of the correct orders you select.

Select and Place:



Explanation:

Change the Assignable property value to true.

Add the ObsoleteState = No property.

Publish the app with the permission set to an environment.

QUESTION 12

DRAG DROP


You create a codeunit that works with a table named Boxes. You plan to filter the records and then modify them.

You get an error that you do not have permission to work with the Boxes table.

You need to assign the Indirect permissions for the Boxes table to the codeunit.

Which four code blocks should you use in sequence to assign the correct permission? To answer, move the appropriate code blocks from the list of code blocks to the answer area and arrange them in the correct order.

Select and Place:



Explanation:

TableData

"Boxes" =

Permissions

RIM

QUESTION 13

You create a Business Central report.

You need to insert values on the Request page to be saved for the next time the report is run. What should you do?

- A. Set the Transact! on Type property to Update.
- B. Declare a Savevalues' variable and assign it to true on the OnOpenPage () trigger.
- C. Set the Use Request Page property to true.
- D. Set the SaveValues property to true.

Correct Answer: D

Section:

Explanation:

To ensure that the values inserted on the Request page of a Business Central report are saved for the next time the report is run, the SaveValues property (D) should be set to true. This property is available on the Request page of the report and, when set to true, allows the system to remember the values entered by the user, so they do not have to re-enter them each time they run the report. This feature enhances user experience by reducing repetitive data entry and ensuring consistency in report parameters across multiple executions. The other options mentioned, such as setting the Transaction Type property to Update (A) or declaring a Savevalues variable in the OnOpenPage trigger (B), are not directly related to saving user input on a report's Request page.

QUESTION 14

You plan to write unit test functions to test newly developed functionality in an app.

You must create a test codeunit to write the functions.

You need to select the property to use for the test codeunit.

Which property should you use to ensure that the requirements are fulfilled?

A. SubType

B. Access

C. Description

Correct Answer: A

Section:

Explanation:

When creating a test codeunit in Microsoft Dynamics 365 Business Central to write unit test functions, the SubType property (A) of the codeunit should be set to Test. This property is crucial for defining the codeunit's purpose and behavior within the application. By setting the SubType property to Test, you are indicating that the codeunit contains test functions intended to validate the functionality of other parts of the application, such as customizations or new developments. This distinction ensures that the testing framework within Business Central recognizes the codeunit as a container for test functions, allowing it to execute these functions in a testing context, which can include setting up test data, running the tests, and cleaning up after the tests have completed.

QUESTION 15

DRAG DROP

A company owns and operates hotels, restaurants, and stores.

When the staff orders materials from the purchasing department, the requests are not directed to the correct approvers.

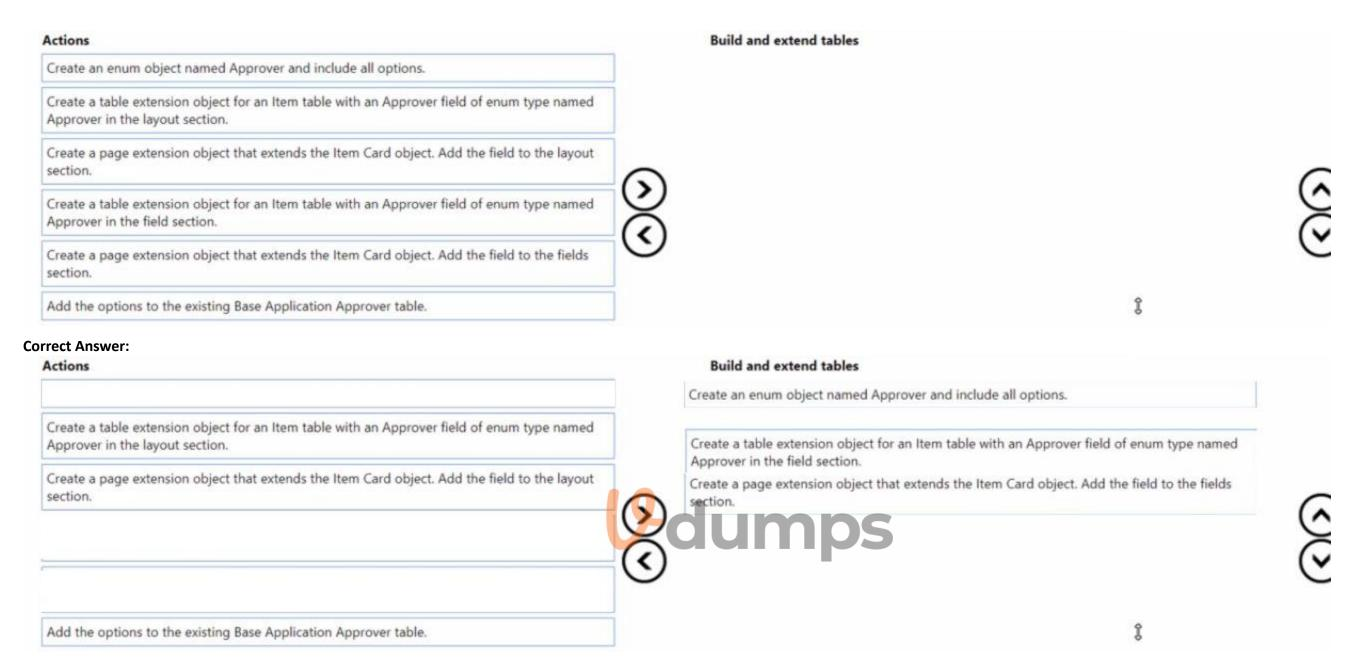
The staff requires a new field named Approver from which they can select the appropriate approver. The field must include the following options:

- * Hotel manager
- * Restaurant manager
- * Store manager
- * Purchasing manager

You need to create the Approver field in the Item table by using an AL extension.

Which three actions should you perform in sequence? To answer, move the appropriate actions from the list of actions to the answer area and arrange them in the correct order.

Select and Place:



Explanation:

Create an enum object named Approver and include all options.

Create a table extension object for an Item table with an Approver field of enum type named Approver in the fields section.

Create a page extension object that extends the Item Card object. Add the field to the fields section.

QUESTION 16

DRAG DROP

You create the following Vendor table and Item table in Business Central.

Vendor:

Vendor No.	Vendor Name
V0001	Contoso
V0002	Fabrikam
V0003	Relectoud

You require the following data set to assign vendors to items.


Item No.	Item Description	Vendor No.
1000	Table	V0001
1001	Chair	V0002
1002	Shelf	V0001
1003	Sofa	V0002
1004	Bed	V0004

You need to create a query to assign the vendors.

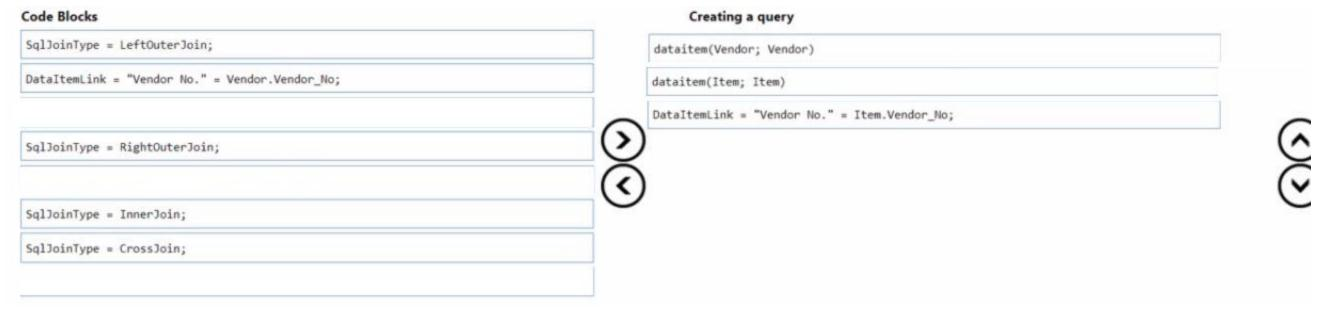
Vendor No.	Vendor Name	Item No.	Item Description
V0001	Contoso	1000	Table
V0001	Contoso	1002	Shelf
V0002	Fabrikam	1001	Chair
V0002	Fabrikam	1003	Sofa

Which three code blocks should you use to develop the solution? To answer, move the appropriate code blocks from the list of code blocks to the answer area and arrange them in the correct order. NOTE: More than one order of answer choices is correct. You will receive credit for any of the correct orders you select.

Select and Place:



Correct Answer:



Explanation:

dataitem(Vendor; Vendor)
dataitem(Item; Item)
DataItemLink = "Vendor No." = Item.Vendor_No;

QUESTION 17

DRAG DROP

You are developing an XMLport to export data from the parent Item table and a related child 'Item Unit of Measure' table. The XMLport configuration must provide the following:

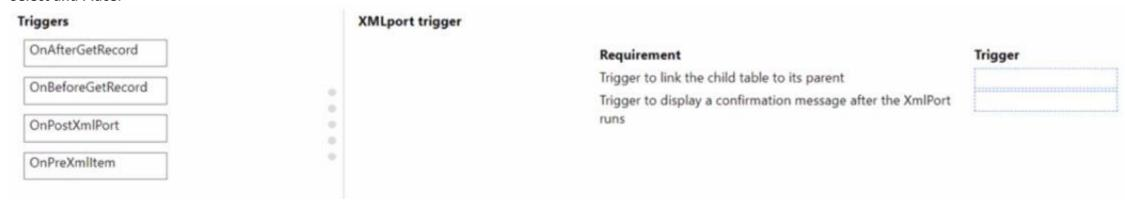
- * Link the child table to its parent.
- * Display a confirmation message after the XMLport runs.

You need to generate the XMLport.

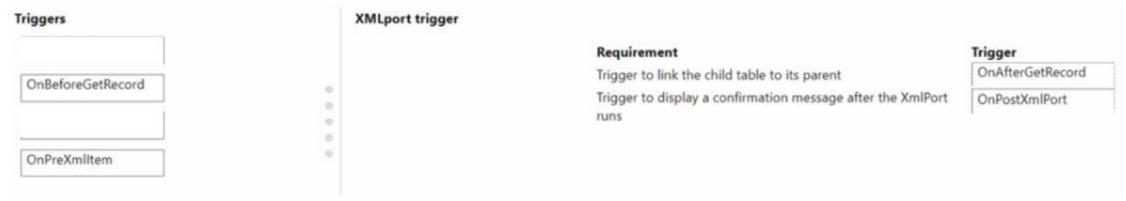
What should you do? To answer, move the appropriate triggers to the correct requirements. You may use each trigger once, more than once, or not at all. You may need to move the split bar between panes or scroll to view content.

NOTE: Each correct selection is worth one point.

Select and Place:



Correct Answer:



Explanation:

QUESTION 18

HOTSPOT

You have a per tenant extension that contains the following code.

```
10 interface "IDiscount Calculation"
11 {
12
      procedure GetLine(var Line: Variant)
13
      procedure GetDiscount() : Decimal
14 }
15 codeunit 50100 "Discount Mgmt." implements "IDiscount Calculation"
16 {
      procedure GetLine(var VariantLine: Variant)
17
18
      begin
19
      end;
      procedure GetDiscount() DiscountAmount : Decimal
20
21
      begin
22
      procedure DiscountIsValid(DocumentDate: Date): Boolean
23
24
      begin
25
      end;
26 }
```



For each of the following statements, select Yes if the statement is true. Otherwise, select No. NOTE: Each correct selection is worth one point.

Hot Area:

Interface implementation			
	Statement	Yes	No
	Codeunit "Discount Mgmt." compiles successfully.	0	0
	VariantLine in line 17 must be changed to Line and the DiscountAmount removed for the codeunit to compile.	0	0
	The DiscountIsValid method must be defined in the interface for the code to compile.	0	0

Answer Area:

Interface implementation Statement Yes Codeunit "Discount Mgmt." compiles successfully. VariantLine in line 17 must be changed to Line and the DiscountAmount removed for the codeunit to compile. The DiscountIsValid method must be defined in the interface for the code to compile.

Section:

Explanation:

QUESTION 19

HOTSPOT

You create a query that contains a procedure to display the top customers.

The procedure breaks at runtime.

```
01 procedure RunTopCustomerOverview()
02
03
     TopCustomerOverview: Query "Top Customer Overview";
     Text000Msg: Label 'Customer name = %1, Sales = %2', Comment = '%1 specifies customer name, %2 specifies customer sales';
05 begin
     TopCustomerOverview.SetFilter(Sales_LCY, '>10000');
07
     while TopCustomerOverview.Read() do
       Message(Text000Msg, TopCustomerOverview.Name, TopCustomerOverview.Sales_LCY)
98
                                                                            U-dumps
09
     TopCustomerOverview.Close();
10 end;
```

You need to fix the code.

For each of the following statements, select Yes if the statement is true. Otherwise, select No.

NOTE: Each correct selection is worth one point.

Hat Araa

Hot Area:			
Creating a query			
	Statement	Yes	No
	Enclose line 08 into BEGIN END	0	0
	Add TopCustomerOverview.Open(); before TopCustomerOverview.SetFilter(Sales_LCY, '>10000'); in line 06.	0	0
	Add TopCustomerOverview.Open(); after TopCustomerOverview.SetFilter(Sales_LCY, '>10000'); in line 06.	0	0
	Replace SetFilter in line 06 with SetRange.	0	0
Answer Area:			
Creating a query			
	Statement	Yes	No
	Enclose line 08 into BEGIN END	0	0
	Add TopCustomerOverview.Open(); before TopCustomerOverview.SetFilter(Sales_LCY, '>10000'); in line 06.	0	0
	Add TopCustomerOverview.Open(); after TopCustomerOverview.SetFilter(Sales_LCY, '>10000'); in line 06.	0	0
	Replace SetFilter in line 06 with SetRange.	0	0

Section:

Explanation:

QUESTION 20

HOTSPOT

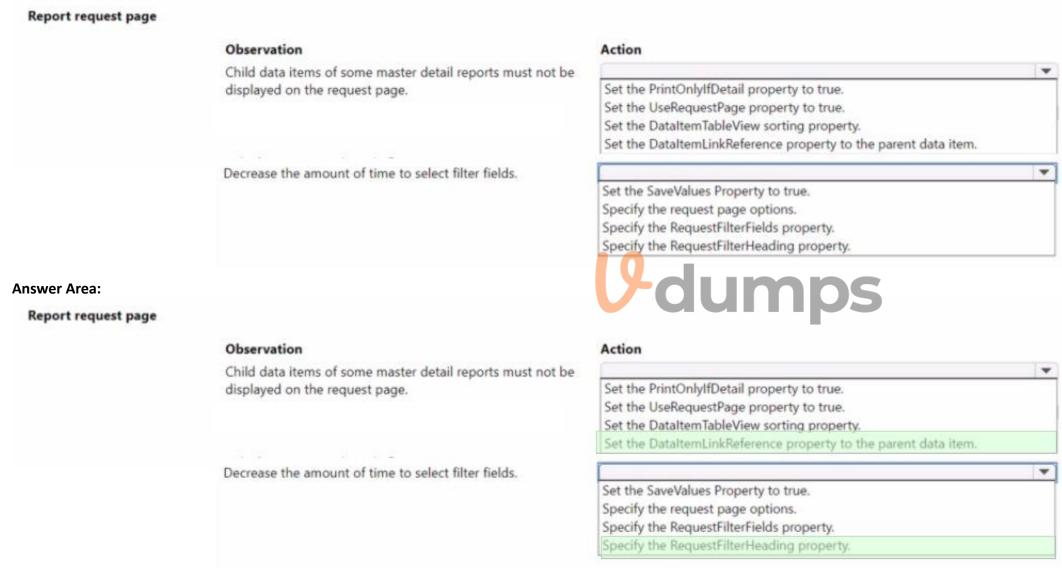
A company plans to customize its per tenant extension reports. The company has the following requirements for the customization:

- * Child data items must not be displayed on the request page for some master detail reports.
- * Selecting key filter fields takes users too much time. The customization must decrease the amount of time to select the fields. You need to optimize the report request page.

Which actions should you configure? To answer, select the appropriate options in the answer area.

NOTE: Each correct selection is worth one point.

Hot Area:



Section:

Explanation:

QUESTION 21

You create a page with the PageType property set to RoleCenter.

You navigate through the different sections of the page.

You need to add functionalities to the page.

What should you do?

A. Define actions in the area (reporting) before actions in the area (creation).

- B. Define the navigation menu in the area(processing).
- C. Define the navigation bar in the area (embedding).
- D. Add a source table on the Role Center page.

Correct Answer: A

Section:

Explanation:

When creating a page with the PageType property set to RoleCenter in Microsoft Dynamics 365 Business Central, it's essential to organize the functionalities and actions in a manner that enhances user experience and efficiency. The best practice is to define actions in the area (reporting) before actions in the area (creation) (A). This organization allows users to access reporting and analytical features quickly, which are commonly used in Role Centers for overview and insight purposes, before moving on to creation or transactional tasks. This logical flow aligns with typical user workflows, where analysis and review precede the creation of new records or transactions. The other options, such as defining the navigation menu in the area(processing) (B), defining the navigation bar in the area (embedding) (C), or adding a source table on the Role Center page (D), do not directly address the need to add functionalities to the Role Center page in a user-friendly manner.

QUESTION 22

A company has a Business Central online environment.

You are exporting a file from a client by using the DownloadFromStream method.

You need to create an InStream data type to send the data

Which solution should you use?

- A. Use OeateInStream method from codeunit 'Temp Blob'.
- B. Use OeatelnStream method for BLOB field of 'TempBlob' table.
- C. Use CreateInStream method for File type variable.

Correct Answer: A

Section:

Explanation:



When exporting a file from a client using the DownloadFromStream method in a Business Central online environment, you need to create an InStream data type to send the data. The solution is to use the CreateInStream method from codeunit 'Temp Blob' (A). The Temp Blob codeunit provides temporary storage of BLOBs (Binary Large Objects) and is commonly used for handling files and streams in Business Central. By using the CreateInStream method on a Temp Blob, you create an InStream that can then be used with the DownloadFromStream method to send the file data to the client. This approach is efficient for file handling and transfer in Business Central, especially in scenarios involving data export or file manipulation.

QUESTION 23

A company has a task that is performed infrequently. Users often need to look up the procedure to complete the task.

The company requires a wizard that leads users through a sequence of steps to complete the task.

You need to create the page to enable the wizard creation.

Which page type should you use?

- A. NavigatePage
- B. Card
- C. RoleCenter
- D. List

Correct Answer: A

Section:

Explanation:

For a task that is performed infrequently and requires users to follow a sequence of steps, a wizard-like interface is ideal. In Microsoft Dynamics 365 Business Central, the NavigatePage page type (A) is best suited for this purpose. NavigatePage is designed to guide users through a series of steps or pages, allowing them to complete a task by making choices or entering data in a structured manner. This page type is often used for setup wizards, data migration tasks, or any other process that benefits from a step-by-step approach. Unlike the other page types like Card (B), RoleCenter (C), or List (D), NavigatePage specifically supports the navigation and decision-

making flow required for wizard creation, making it the optimal choice for this requirement.

QUESTION 24

HOTSPOT

You create a table with fields.

You observe errors in the code

You need to resolve the errors.

```
01 field(1; "Job No."; Code[20])
02 {
03
      Caption = 'Job No.';
04 }
05 field(2; Description; text[150])
      Caption = 'Description';
07
08 }
09 field(3; "Sales Amount"; Decimal)
10 {
      AutoFormatType = 1;
11
12
      CalcFormula = sum("Job Task". "Recognized Sales Amount" where("Job No." = field("No.")));
      Caption = 'Calc. Recog. Sales Amount';
13
      Editable = false;
14
15 }
16 field(5; "Over Budget"; Boolean)
17 {
                                                                          Udumps
      Caption = 'Over Budget';
19 3
20 field(6; "Project Manager"; Code[50])
21 {
22
      Caption = 'Project Manager';
23
      TableRelation = "User Setup";
24 }
```

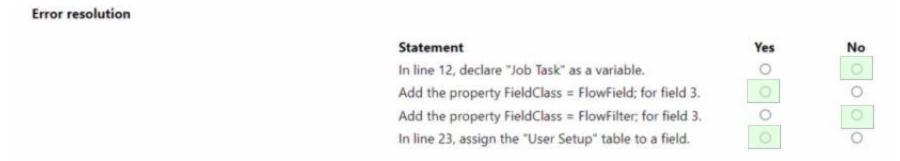
For each of the following statements, select Yes if the statement is true. Otherwise, select No.

NOTE: Each correct selection is worth one point.

Hot Area:

Error resolution			
	Statement	Yes	No
	In line 12, declare "Job Task" as a variable.	0	0
	Add the property FieldClass = FlowField; for field 3.	0	0
	Add the property FieldClass = FlowFilter; for field 3.	0	0
	In line 23, assign the "User Setup" table to a field.	0	0

Answer Area:



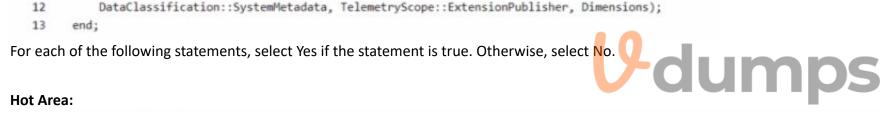
Explanation:

QUESTION 25

HOTSPOT

A company is setting up a custom telemetry trace signal to send traces on failed customer statement emails.

```
local procedure SendTraceOnFailedToEmailCustomerStatement(Customer: Record Customer)
05
06
07
         Dimensions: Dictionary of [Text, Text];
08
         FailedEmailLbl: Label 'Failed to email customer statement';
09
10
          Dimensions.Add('systemId', Customer.SystemId);
          Session.LogMessage('FCUSTSTMT', FailedEmailLbl, Verbosity::Error,
11
12
          DataClassification::SystemMetadata, TelemetryScope::ExtensionPublisher, Dimensions);
```



Telemetry trace statements			
	Statement	Yes	No
	The telemetry trace sends custom signals to an Application Insights resource specified in the extension's app.json file and on the tenant.	0	0
	Dictionary keys for the extension name and version must be specified to identify the extension during analysis.	0	0
	The telemetry trace sends events to Application Insights resources set up on the tenant.	0	0

Answer Area:

Telemetry trace statements

Statement	Yes	No	
The telemetry trace sends custom signals to an Application Insights resource specified in the extension's app.json file and on the tenant.	0	0	
Dictionary keys for the extension name and version must be specified to identify the extension during analysis.	0	0	
The telemetry trace sends events to Application Insights resources set up on the tenant.	0	0	

Section:

Explanation:

QUESTION 26

HOTSPOT

You develop a test application.

You must meet the following requirements:

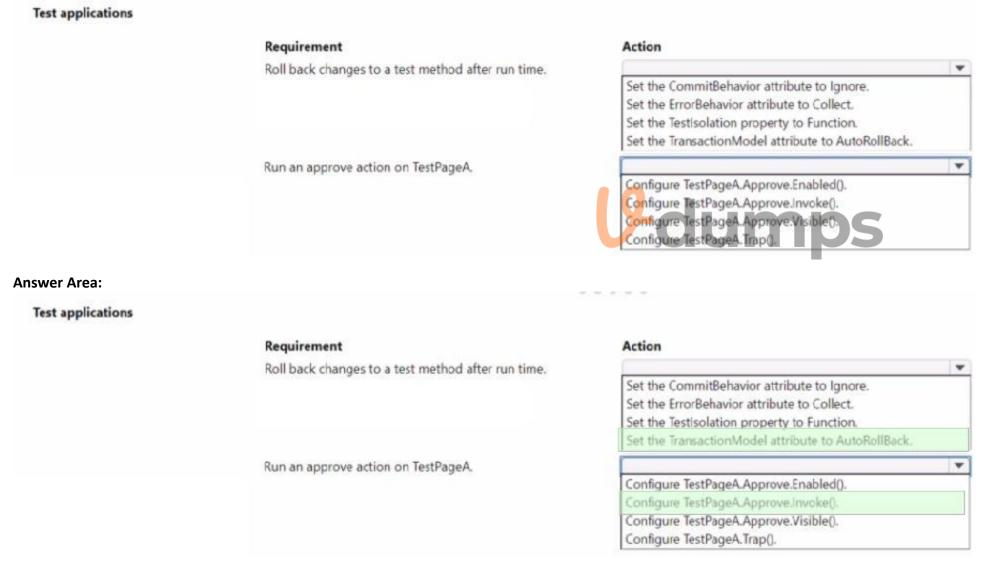
- * Roll back changes to a test method after run time.
- * Run an approve action on a test page named TestPageA.

You need to implement the given requirements on the test codeunit

Which actions should you perform? To answer, select the appropriate options in the answer area

NOTE: Each correct selection is worth one point.

Hot Area:



Section:

Explanation:

QUESTION 27

You are cleaning up sandbox environments for a company.

The company requires data to be cleared from the environments each time an extension is published.

You need to configure the launch.json file.

Which schemaUpdateMode property should you set?

- A. ForceUpgrade
- B. ForceSync
- C. Synchronize
- D. Recreate

Correct Answer: D

Section:

Explanation:

In the context of cleaning up sandbox environments for a company where data needs to be cleared each time an extension is published, the schemaUpdateMode property in the launch.json file should be set to Recreate (D). Setting this property to Recreate ensures that every time the extension is published, the existing tables and data are dropped, and then the tables are recreated based on the current extension's schema. This mode is particularly useful in development and testing environments where you need a clean slate for testing each version of the extension without the remnants of previous data affecting the outcomes. It's important to use this setting cautiously, as it results in the loss of all existing data in the tables defined by the extension, which is suitable for a sandbox environment but not for production environments.

QUESTION 28

You need to allow debugging in an extension to view the source code. In which file should you specify the value of the allowDebugging property?

- A. settings.json
- B. rad.json
- C. app.json
- D. launchjson

Correct Answer: C

Section:

Explanation:



To enable debugging in an extension and allow the source code to be viewed, the allowDebugging property should be specified in the app.json file (C). The app.json file serves as the manifest for an AL project in Microsoft Dynamics 365 Business Central, defining the project's properties, dependencies, and features. By setting the allowDebugging property to true in this file, developers enable the debugging of the extension's source code, facilitating troubleshooting and development. This is essential for analyzing the behavior of the extension and identifying issues during the development process.

QUESTION 29

A company uses Business Central.

The company plans to use a translation file in an extension. The extension has a caption that should not be translated.

You need to prevent the caption from being translated.

What should you do?

- A. Use the CaptionML property and copy the same caption for each language used.
- B. Set the GenerateLockedTranslations feature in the appison file.
- C. Add the Locked = true parameter to the Caption.
- D. Delete the Caption property.
- E. Copy the same caption for each language in the translation file.

Correct Answer: C

Section:

Explanation:

To prevent a caption from being translated in an extension for Microsoft Dynamics 365 Business Central, you should add the Locked = true parameter to the Caption (C). This parameter explicitly marks the caption as locked for translation, ensuring that it remains unchanged across different language versions of the extension. This approach is useful for specific terms, brand names, or other elements within the application that should remain consistent regardless of the user's language settings. Unlike the other options, which involve manual manipulation of the translation file or properties, setting Locked = true directly in the AL code provides a clear,

maintainable, and error-proof method to exclude specific captions from the translation process.

QUESTION 30

A company plans to set up a local Business Central Development Docker container. The environment will be used for testing new project ideas. You need to ensure that the most recent Business Central artifact URL has been selected. Which command should you use?

- A. Get-BcArtifactUrl -type sandbox -select Current
- B. Get-BcArtifactUrl -type sandbox -select Closest
- C. Get-BcArtifactUrl -type sandbox -select NextMinor
- D. Get-BcArtifactUrl -type sandbox -select NextMajor

Correct Answer: A

Section:

Explanation:

To ensure the most recent Business Central artifact URL is selected for setting up a local Business Central Development Docker container, the command to use is Get-BcArtifactUrl -type sandbox -select Current (A). This PowerShell command retrieves the URL for the latest available Business Central artifact for a sandbox environment, ensuring that the Docker container is set up with the most up-to-date version for testing new project ideas. The -select Current parameter is crucial as it specifies that the current, or latest, version of the artifact is to be retrieved, as opposed to selecting a version based on other criteria such as Closest, NextMinor, or NextMajor.

QUESTION 31

A company has a Business Central online environment.

You need to create an HTTP GET request that connects to an external REST service.

Which solution should you use?

- A. HttpContent data type variable
- B. Codeunit 1299 'Web Request Helper'
- C. Codeunit S459 'JSON Management'
- D. Codeunit 1297 'Http Web Request Mgt"
- E. HttpClient data type variable

Correct Answer: E

Section:

Explanation:

To create an HTTP GET request that connects to an external REST service in a Business Central online environment, the solution to use is the HttpClient data type variable (E). The HttpClient data type in AL language is designed for sending HTTP requests and receiving HTTP responses from a resource identified by a URI. This makes it the ideal choice for interfacing with external REST services, as it provides the necessary methods and properties to configure and execute HTTP GET requests, handle the responses, and process the data returned by the REST service. This approach is more direct and flexible compared to using specific codeunits like 'Web Request Mgt' (D), which might not provide the same level of control or specificity needed for RESTful interactions.

QUESTION 32

HOTSPOT

You create an 'AddItemsToJson' procedure and publish it.



```
01
     procedure AddItemsToJson() RequestText: Text
02
03
         Item: Record Item;
04
         ItemObject: JsonObject;
         ItemsArray: JsonArray;
05
06
     begin
07
         Clear(ItemsArray);
08
         Clear(ItemObject);
09
         If Item.FindSet() then begin
10
             repeat
11
                ItemObject.Add('No', Item."No.");
12
                 ItemObject.Add('Description', Item.Description);
                ItemsArray.Add(ItemObject);
13
14
             until Item.Next() = 0;
15
             ItemsArray.WriteTo(RequestText);
16
         end;
17
     end;
```

The procedure fails to run.

You need to fix the errors in the code.

For each of the following statements, select Yes if the statement is true. Otherwise, select No.

Hot Area:			
JSON file processing			
	Statement	Yes	No
	Statement In line 13, replace the Add method with Insert.		50
	In line 15, replace the WriteTo method with ReadFrom.	0	0
	Change the ItemObject variable type from JsonObject to JsonToken.	0	0
	Move line 08 in the beginning of REPEATUNTIL.	0	0
Answer Area:			
JSON file processing			
	Statement	Yes	No
	In line 13, replace the Add method with Insert.	0	0
	In line 15, replace the WriteTo method with ReadFrom.	0	0
	Change the ItemObject variable type from JsonObject to JsonToken.	0	0
	Move line 08 in the beginning of REPEAT. UNTIL.	0	0

Section:

Explanation:

QUESTION 33

Note: This question is part of a series of questions that present the same scenario. Each question in the series contains a unique solution that might meet the stated goals. Some question sets might have more than one

correct solution, while others might not have a correct solution.

After you answer a question in this section, you will NOT be able to return to it. As a result, these questions will not appear on the review screen.

A company creates a Business Central app and a table named MyTable to store records when sales orders are posted.

Users report the following issues:

- * The users receive permission errors related lo MyTable.
- * Users are no longer able to post sales orders since installing the new app.
- * The users cannot access the list page created in MyTable.

You need to resolve the user issues without creating new permission sets. You must use the principle of least privilege.

Solution: In the MyTable object add the property InherentPermissions = RI. Does the solution meet the goal?

A. Yes

B. No

Correct Answer: B

Section:

Explanation:

The property InherentPermissions is used to automatically grant permissions to the table object it is applied to, but setting it to RI (which seems to be a typo and should likely be 'RL' for Read and Insert permissions) is not sufficient in this scenario. The issues reported by the users suggest that they need more than just read and insert permissions on MyTable. Since users are unable to post sales orders, they likely need Modify, Delete, or Execute permissions on certain tables or objects related to the sales order process. Additionally, the inability to access the list page created in MyTable could be due to lacking Read permissions on other related objects or pages. Therefore, merely setting InherentPermissions = RL on MyTable does not comprehensively address the users' permission issues, especially when considering the principle of least privilege. A more tailored approach to permissions, potentially involving adjustments to the app's code or configuration to ensure proper permissions are applied where necessary, would be needed.

