Microsoft.PL-500.vNov-2023.by.LeePhanWoang,46q

Exam Code: PL-500 Exam Name: Microsoft Power Automate RPA Developer

V-dumps

Number: PL-500 Passing Score: 800 Time Limit: 120 File Version: 12.0

Case Study 01

Contoso Pharmaceuticals

Background

Contoso Pharmaceuticals distributes specialty pharmaceuticals, ingredients, and raw materials throughout North America. The company has 33 offices and 12 warehouses across the US, Mexico, and Canada. As their customers' needs grow in sophistication, Contoso wants to delight customers with breakthrough products, exceptional service, and on-time delivery of materials. They want to automate time consuming and manual processes that are prone to error. Contoso wants to consolidate and automate ordering and fulfillment processes.

- The company has a fleet of 500 delivery trucks. The company has 150 drivers and uses third-party contractors to deliver goods.
- The company has 400 warehouse workers and 30 finance clerks.
- Contoso has 85 sales representatives and 50 customer service representatives. Sales representatives spend most of their time on the road visiting customers or prospects.
- The IT department consists of four system administrators and six system analysts.

Current environment

Overview

Contoso Pharmaceuticals has a custom enterprise resource management (ERP) system. It is difficult to integrate other applications and services with the system. Office staff manually key in purchase orders, customer orders, and invoices after they receive a scan or hard copy of an agreement.

Applications

- The company uses a custom supplier management system named SMSApps that runs on each user's workstation. The system is costly to run and maintain. SMSApp does not have an API.
- Sales representatives manage customer requests by using Dynamics 365 Sales.
- Contoso has Microsoft Power Platform development, user acceptance testing (UAT), and production environments.
- Administrators create one Accounts Payable (AP) mailbox for each environment to support testing.
- The use of a DLP policy and Desktop Flow development is specified as part of the automation requirements.

Business process

1. Sales representatives create quotes by using a Microsoft Word document template. The template allows representatives to include product quantity, and cost estimation details that will be needed to fulfil an order. The representative converts quotes to a PDF file and emails the file to the customer for approval.

- 2. The sales representative alerts the finance team about the new order and emails the finance team a copy of the quote for processing.
- 3. The finance team prints the quote and manually creates a purchase order (PO) into SMSApp to request materials from a known and trusted vendor.
- 4. The SMSApp distributes the PO to stakeholders. The system sends a copy to a shared finance team mailbox.
- 5. Once a PO is fulfilled by a vendor, the system sends an email to the finance mailbox. The finance team releases an order to the warehouse.

6. Materials are shipped from the vendor to one of Contoso's warehouses. Warehouse workers enter key information from the waybill into SMSApp. The materials are unloaded and racked in the warehouse until they are shipped to customers. 7. Upon checking for new daily orders in SMSApp, they see an open order is pending that is awaiting the newly received materials 8. The Warehouse worker loads an order onto a truck for delivery and marks the order as complete in

SMSApp.

9. Sales representatives provide fulfillment status and tracking information for orders.

10. A finance clerk prepares an invoice and sends the invoice to the customer by email. The clerk sends a copy of the email to the shared AP mailbox.

11. The AP team monitors the shared mailbox to confirm that the customer has paid the invoice.

Requirements

Functional requirements

- Large volume orders must be processed before other orders.
- Invoices must be cross-checked with received items against packing slip for shipments.

- The finance team must be able to analyze patterns in transactional data to conduct fraud prevention activities.
- You must automate the process of entering data about incoming orders into SMSApp.
- The solution must follow the principle of least privilege.

Purchase Order Quantity flow

• You must create an unmanaged solution to update purchase order details in SMSApp. The flow must use a manual trigger.

• Members of Accounts Payable team will be testers for the solution. They must be able to access the Purchase Order Quantity flow.

Flow for processing invoice data

• You must create a flow to monitor the AP mailbox. When an invoice arrives as an attachment in the inbox, the flow must automatically process the invoice data by using a form processing model. The flow must cross-check the received items against the packing slip.

• You must use different Accounts Payable email addresses for development user acceptance testing

(UAT), and production environments.

- You must use an environment variable to represent the Accounts Payable mailbox for the environment in use.
- You must be able to use the environment variable across multiple cloud flows, a custom connector, and a canvas app.

Technical requirements

- Users must only be allowed to connect to and access systems that are required for the employee to perform required job tasks.
- All automation flows must be either co-owned or shared between staff.
- All employees must be able to access the new environment to build personal productivity automations.
- You must distribute the workload for desktop flows to optimize productivity.

Monitor flows

• All data extracted from Invoices should be stored in a custom Dataverse entity. Only employees who are part of Finance role should be able to edit all Invoice data but must be prevented from creating or deleting one.

aumps

Issues

Invoice data

All users report that they can see and modify invoice data.

New environment

- The IT department creates a new environment. A user creates a cloud flow named FlowA in the environment that triggers a desktop flow. A user reports that the cloud flow does not trigger the desktop flow to run.
- Microsoft Dataverse is not provisioned in the new environment. You attempt to create a Desktop flow in the default environment but receive a Dataverse error message and cannot proceed.

Data entry automation flow

An administrator runs a new desktop flow in the development environment to automate data entry into SMSApp. The flow automatically reverts to a suspended state.

Order fulfillment flow

You must automate the customer communication process by using an unattended desktop flow. The flow must check the fulfillment status of each active order in SMSApp. If an order is fulfilled, the flow must send the customer an email that includes tracking information for their order.

QUESTION 1

You need to identify the cause for the SMSApp data entry issue. What is the root cause?

- A. The DLP policy that contains the desktop flow connector was deleted.
- B. The default policy group is set to Blocked.
- C. The desktop flow was not shared with the finance clerk.
- D. The scope of the DLP policy was changed to exclude the development environment

not trigger the desktop flow to run. ot proceed. E. The Power Automate Management connector is assigned to the Business category.

Correct Answer: B Section: Explanation:

QUESTION 2

You need to configure the flow for processing invoices that arrive in the AP mailbox. Which three elements should you use? Each correct answer presents part of the solution. NOTE: Each correct selection is worth one point.

- A. Document type
- B. Location
- C. Pages
- D. Al model
- E. Form type
- F. Form

Correct Answer: A, C, D Section: Explanation:

QUESTION 3



You need to implement security to resolve the invoice data issue Which three actions should you perform? Each correct answer presents part of the solution. NOTE: Each correct selection is worth one point.

A. Clear the Create and Delete permissions. Set the Read permission and Write permission values to Organization.

- B. Select the Finance role, select Custom Entities and navigate to the table.
- C. In Microsoft Power Platform admin center, navigate to the Users section.
- D. In Microsoft Power Platform admin center, navigate to the Security roles section.
- E. Clear the Create and Delete permissions. Set the Read permission and Write permission values to Business unit.
- F. Select the Finance role select Core Records, and then navigate to the table.

Correct Answer: B, D, E Section:

Explanation:

To implement security to resolve the invoice data issue, you need to perform three actions: In Microsoft Power Platform admin center, navigate to the Security roles section. This is where you can manage the security roles for your environment and assign them to users or teams. Select the Finance role, select Custom Entities and navigate to the table. This is where you can configure the access level for each entity in your environment based on your security role. Clear the Create and Delete permissions. Set the Read permission and Write permission values to Business unit. This will restrict users with this role from creating or deleting records in this table, but allow them to read or write records within their business unit.

QUESTION 4

You need to resolve the fulfillment status flow issue. Which three actions should you perform? Each correct answer presents part of the solution. NOTE: Each correct selection is worth one point.

- A. Ensure that the flow instance does not remain in the queue for more than three hours.
- B. Ensure that all users are signed out from the target machine.
- C. Use different local Windows accounts for all machines.
- D. Ensure that the flow is not using elevated privileges.
- E. Trigger the flow by using an on-premises data gateway.

Correct Answer: B, C, E Section: Explanation:

QUESTION 5

You need to configure permissions for the Purchase order quantity flow. Which permission should you assign?

- A. Co-owner
- B. Run-only user
- C. Owner
- D. User

Correct Answer: B

Section:

Explanation:

To configure permissions for the Purchase order quantity flow, you should assign the run-only user permission to the finance clerk. This will allow them to run the flow without being able to edit or share it1. The other permissions are not suitable for this scenario because: Co-owner permission would give the finance clerk full access to edit, share, and delete the flow, which is not necessary or desirable1. Owner permission would transfer the ownership of the flow to the finance clerk, which would remove your access and control over it1. User permission would not allow the finance clerk to run the flow at all, only to view it1.

QUESTION 6

You need to ensure that the solution uses the correct accounts payable mailbox. Which three actions should you perform? Each correct answer part of the solution, NOTE: Each correct selection is worth one point.

- A. Set the current value for the accounts payable mailbox in the environment.
- B. Set the default value for the accounts payable mailbox in the environment.
- C. Turn off and then turn on the cloud flows.
- D. Use separate environment variables for the cloud flow and the canvas app.
- E. Use one environment variable for both the cloud flows and the canvas app.

Correct Answer: A, C, E

Section:

Explanation:

To ensure that the solution uses the correct accounts payable mailbox, you need to perform three actions: Set the current value for the accounts payable mailbox in the environment. This will update the value of the environment variable that stores the email address of the accounts payable mailbox1. Turn off and then turn on the cloud flows. This will refresh the cloud flows and make them use the updated value of the environment variable1. Use one environment variable for both the cloud flows and the canvas app. This will ensure consistency and avoid duplication of data across different components of your solution1.

QUESTION 7

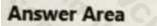
HOTSPOT



You need to configure the solution.

What should you use? To answer, select the appropriate options in the answer area. NOTE: Each correct selection is worth one point.

Hot Area:



Requirement

Automate the SMSApp data entry process.

Handle invoices sent to the Accounts payable mailbox.

Implement the order process.

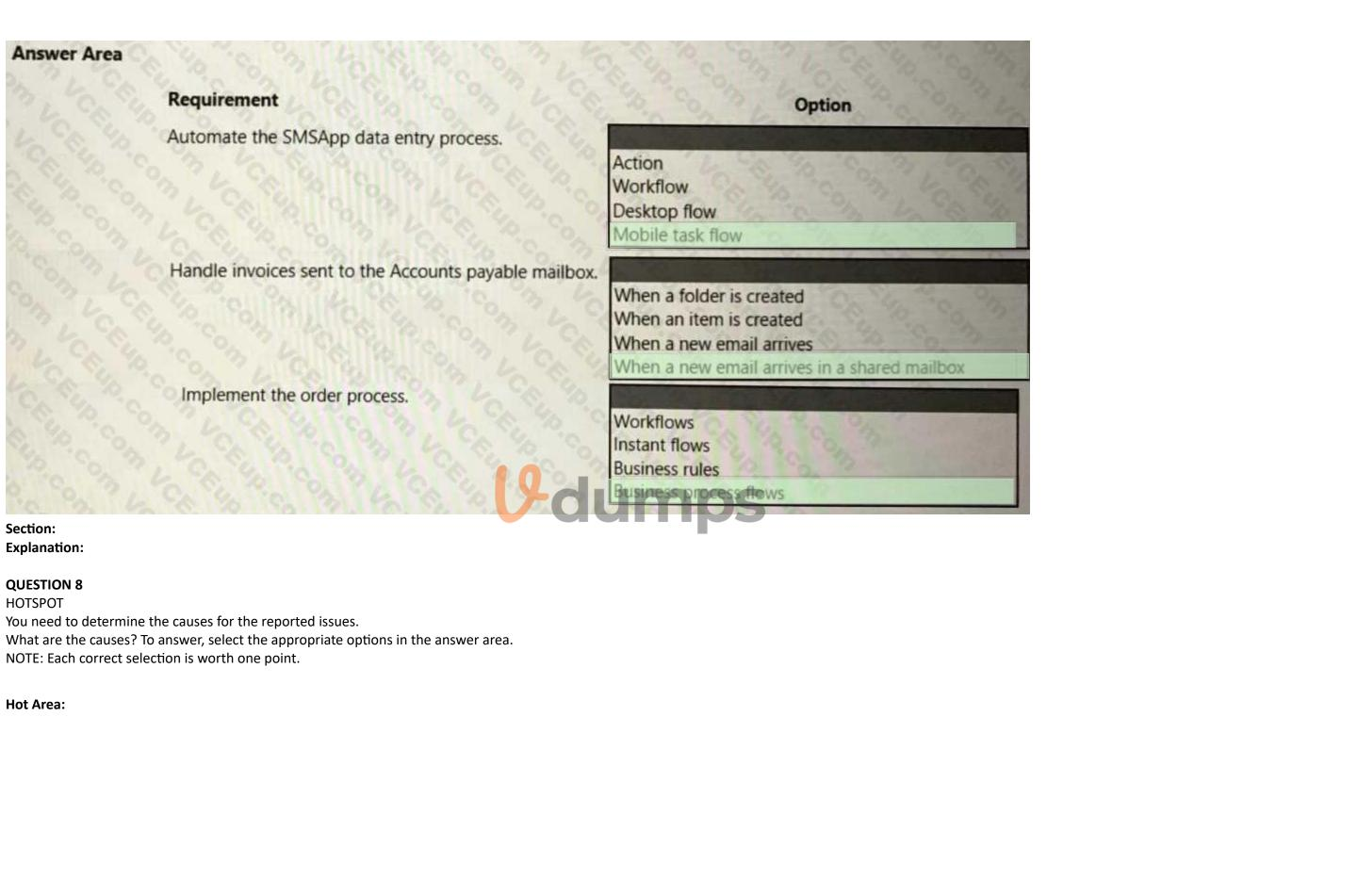
Action Workflow Desktop flow Mobile task flow

When a folder is created When an item is created When a new email arrives When a new email arrives in a shared mailbox

Option

Workflows **OS** Instant flows Business rules Business process flows







Answer Area Issue Cause New environment Flow checker did not run. Admin mode is turned on. Admin mode is turned off. A connector was added to a DLP policy. FlowA The user is in the wrong environment. The user does not have the correct permissions. Dataverse error There is no Microsoft Dataverse database provisioned. The user did not sign into Power Automate by using a Microsoft work account. Microsoft Dataverse was not shared with the user from the development environment.

Answer Area:

Answer Area	dumps	
Issue	Cause	
New e	ironment	
6 6 9 3	Flow checker did not run.	10
% Co 3, 4	Admin mode is turned on.	
\$ 6.3, 6	Admin mode is turned off.	
	A connector was added to a DLP policy.	2 pres
FlowA	Construction of the second sec	
	The user is in the wrong environment.	
	The user does not have the correct permissions.	
Datave	e error	
Se 2. 6. 7	There is no Microsoft Dataverse database provisioned.	
Se Ro On ? L	The user did not sign into Power Automate by using a Microsoft work account.	
10, 0, 7 L C	Microsoft Dataverse was not shared with the user from the development environ	nme





Section: **Explanation**:

QUESTION 9


DRAG DROP

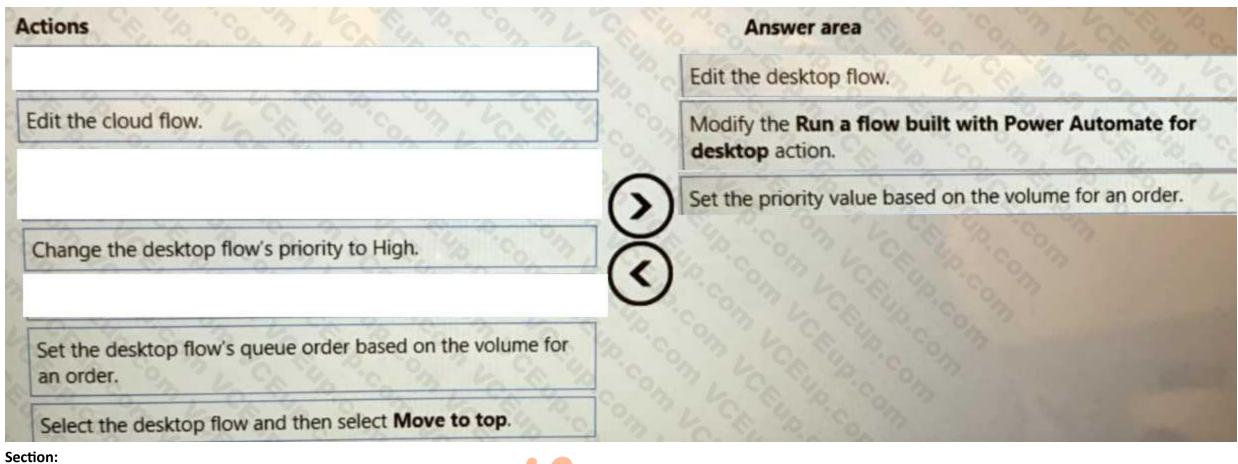
You need to implement a solution to manage the priority of incoming orders. Which three actions should you perform in sequence? To answer, move the appropriate actions from the list of actions to the answer area and arrange them in the correct order.

Select and Place:

Actions a solution of the solu	Answer area
Edit the desktop flow.	
Edit the cloud flow.	
Modify the Run a flow built with Power Automate for desktop action.	Chip Con Le Chip
	A YA C. B CA OF 19 70
Set the priority value based on the volume for an order.	mps
Set the desktop flow's queue order based on the volume for an order.	
Select the desktop flow and then select Move to top.	LCE UD COM

Correct Answer:





Explanation:

To implement a solution to manage the priority of incoming orders, you need to perform three actions in sequence: Edit the cloud flow that triggers the desktop flow. This is where you can define the logic for setting the priority value based on the volume for an order1. Modify the Run a flow built with Power Automate for desktop action in the cloud flow. This is where you can pass the priority value as a parameter to the desktop flow1. Set the priority value based on the volume for an order in the desktop flow. This is where you can use the priority value as a dynamic content to determine how the desktop flow will run on the target machine1.

Exam B

QUESTION 1

HOTSPOT

A company has a customer relationship management (CRM) app installed on a machine.

Each month an employee signs into the machine by using their Azure Active Directory (Azure AD) account to generate a financial statement for each account in a list of accounts. The list of accounts is stored in Microsoft Dataverse. The employee must send each customer their statements by using Office 365 Outlook.

You need to develop a solution to automate the task.

Which components should you use? To answer, select the appropriate options in the answer area.

Requirement

Trigger the solution using a schedule.

Access the list of accounts.

Launch the CRM app.

Generate a statement for each account.

Send an email with an attachment.

Create a cloud flow that uses a manual trigger. Create a cloud flow that uses a schedule trigger. Create a desktop flow and use Windows Task Scheduler to trigger it. Create a desktop flow and trigger it manually.

Use the Relate rows action in a cloud flow. Use the List rows action in a cloud flow. Use the List rows present in a table action in a cloud flow. Use the Get a row action in a cloud flow.

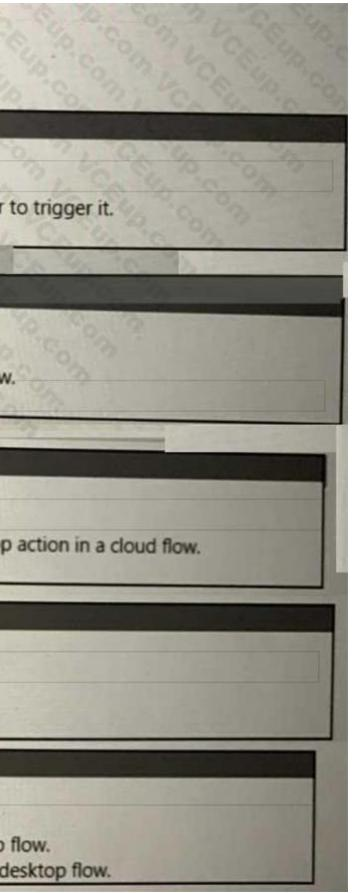
Use the Start service action in a desktop flow. Use the Run application action in a desktop flow. Use the Run a flow built with Power Automate for desktop action in a cloud flow. Use the Run desktop flow action in a desktop flow.

Use the Apply to each action in a cloud flow. Use the For each action in a desktop flow. Use the Next loop action in a desktop flow. Use the Go to action in a desktop flow.

Use the Send email action in a desktop flow. Use the Send an email action in a cloud flow. Use the Send Exchange email message action in a desktop flow. Use the Send email message through Outlook action in a desktop flow.

Answer Area:

Action



Requirement

Trigger the solution using a schedule.

Access the list of accounts.

Launch the CRM app.

Generate a statement for each account.

Send an email with an attachment.

Action

Create a cloud flow that uses a manual trigger. Create a cloud flow that uses a schedule trigger.

Create a desktop flow and use Windows Task Scheduler to trigger it. Create a desktop flow and trigger it manually.

Use the Relate rows action in a cloud flow. Use the List rows action in a cloud flow. Use the List rows present in a table action in a cloud flow. Use the Get a row action in a cloud flow.

Use the Start service action in a desktop flow. Use the Run application action in a desktop flow. Use the Run a flow built with Power Automate for desktop action in a cloud flow. Use the Run desktop flow action in a desktop flow.

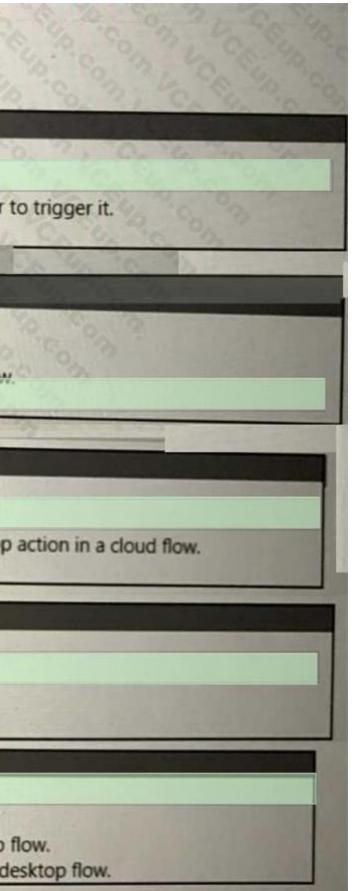
Use the Apply to each action in a cloud flow. Use the For each action in a desktop flow.

Use the Next loop action in a desktop flow. Use the Go to action in a desktop flow.

Use the Send email action in a desktop flow.

Use the Send an email action in a cloud flow. Use the Send Exchange email message action in a desktop flow. Use the Send email message through Outlook action in a desktop flow.

Section: Explanation:



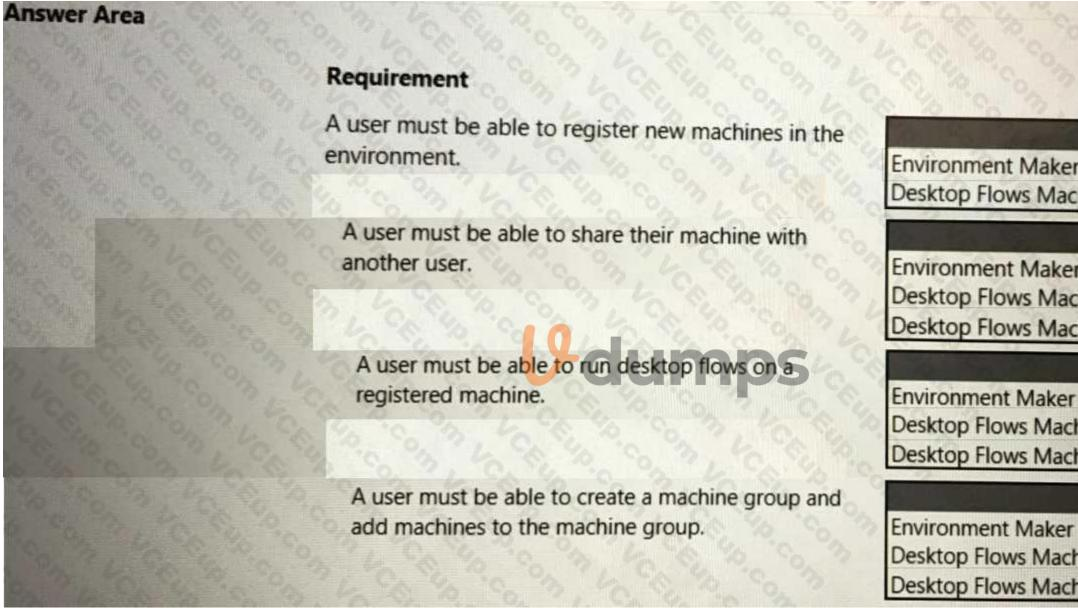
QUESTION 2

HOTSPOT

You create an environment for a company. You need to configure security to meet the company's requirements and follow the principle of least privilege. Which security roles should you assign? To answer, select the appropriate options in the answer are a.

NOTE: Each correct selection is worth one point.

Hot Area:



3 4 0 10 Co 3
Security role
hine Owner
P. 2
hine User
hine User Can Share
hine User
hine User Can Share
nine User
nine Owner

Requirement

A user must be able to register new machines in the environment.

A user must be able to share their machine with another user.

A user must be able to run desktop flows on a registered machine.

A user must be able to create a machine group and add machines to the machine group.

Environment Maker Desktop Flows Machine Owner

Environment Maker Desktop Flows Machine User

Environment Maker Desktop Flows Machine User

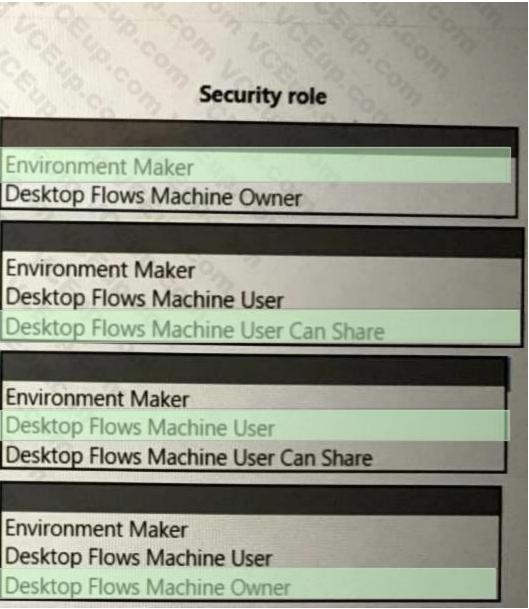
Environment Maker Desktop Flows Machine User Desktop Flows Machine Owner

Section: **Explanation:**

QUESTION 3

DRAG DROP You are editing a cloud flow in the Power Automate flow designer. You need to resubmit the most recent trigger. Which five actions should you perform in sequence? To answer, move the appropriate actions from the list of actions to the answer area and arrange them in the correct order.


Select and Place:




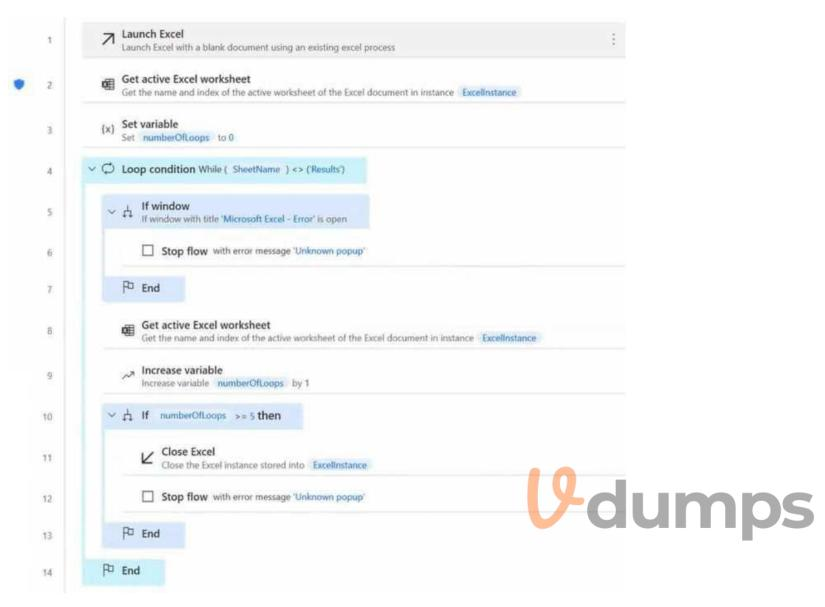
Actions	Answer area
Select Manually.	Contraction and the star
Select Save and Test.	The Chill Con the Chill Pro
Select Test	\Box
Select With a recently used trigger.	$\overline{\mathbf{A}}$
Select the run you want to resubmit.	
Select Automatically.	to Com La Calla Com
Select Resubmit.	Con to Support on the second
Correct Answer:	
Actions	Answer area
Select Manually.	Select the run you want to resubmit.
	Select Test
	Select Automatically.
	Select With a recently used trigger.
	Select Save and Test.
	Con L CE 4 D Con
Select Resubmit.	Co m 40 C 40 Co m

Section: Explanation:

QUESTION 4 HOTSPOT You create the following flow:







Response

Questions

What does the icon to the left of line 2 represent?

When will the loop condition at line 4 initialize?

At which point will the flow stop?

There is a breakpoint in the code. The action processes sensitive data. The action includes action-level error handling.

When the name of the active Excel worksheet is Results. When the name of the active Excel worksheet is anything other than Results.

A user opens another Excel window on their desktop. The number of iterations through the loop equals or exceeds five.

Answer Area:

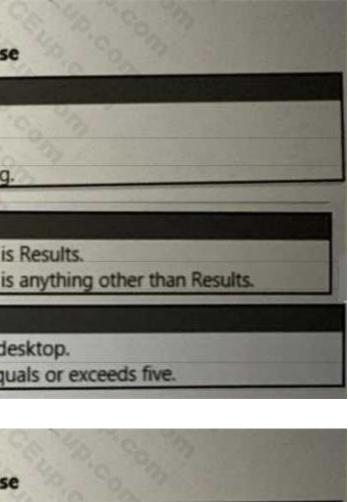
Answer Area dumps Response Questions What does the icon to the left of line 2 represent? There is a breakpoint in the code. The action processes sensitive data. The action includes action-level error handling. When will the loop condition at line 4 initialize? When the name of the active Excel worksheet is Results. When the name of the active Excel worksheet is anything other than Results. At which point will the flow stop? A user opens another Excel window on their desktop.

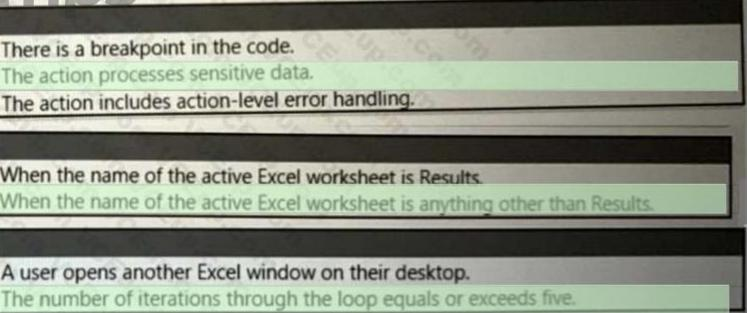
Section: **Explanation:**

QUESTION 5

DRAG DROP

You create a Microsoft Power Platform solution. You create variables to define input values for the flow. You export the solution as managed and import the solution into a user acceptance testing (UAT)





environment.


The flow in the UAT environment is still using the values from the development (DEV) environment.

You need to resolve the issue.

Which four actions should you perform in sequence? To answer, move the appropriate actions from the list of actions to the answer area and arrange them in the correct order.

Select and Place: **Answer Area** Actions Turn the flow off and then on again. Select Current value and then select Remove from this solution. Delete the solution from the UAT environment. Export and reimport the solution. Select Current value and then select Remove from environment. In the UAT environment, navigate to the solution and edit the details for each environment variable. In the DEV environment, navigate to the solution and edit the details for each environment variable.

Correct Answer:



Actions

Select Current value and then select Remove from this solution.

Export and reimport the solution.

In the UAT environment, navigate to the solution and edit the details for each environment variable.

Answer Area

Turn the flow off and then on again.

Delete the solution from the UAT environment.

each environment variable.

Section: **Explanation:**

QUESTION 6

DRAG DROP

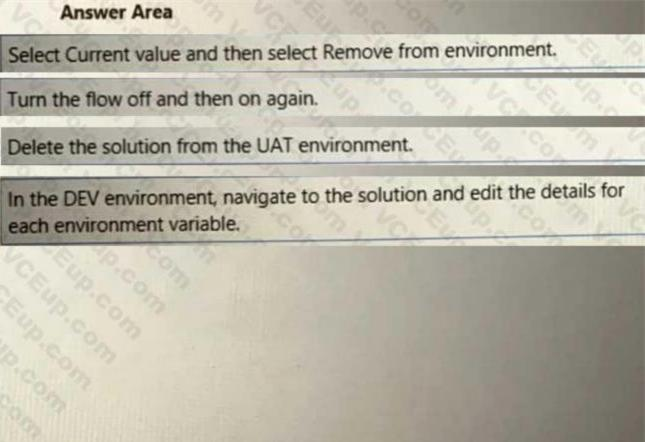
You plan to create a Microsoft Visio process diagram.

You need to create the diagram and then export the diagram as a Power Automate flow.

Which five actions should you perform in sequence? To answer, move the appropriate actions from the list of actions to the answer area and arrange them in the correct order.

Select and Place:

Vdumps




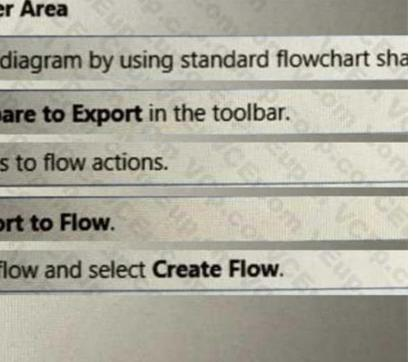
Actions	Answer Area
Create the diagram by using BPMN shapes.	
Create the diagram by using standard flowchart shapes.	3.40 C 40
Name the flow and select Create Flow.	10 90 10 90 00 m
Map shapes to flow actions.	Pay and and
Select Prepare to Export in the toolbar.	
Select Export to Flow.	
orrect Answer: Actions	Answer Area
Create the diagram by using BPMN shapes.	Create the diagram
aumps	Select Prepare to E
	Map shapes to flow

Select Prepa
Map shapes
Select Expo
Name the f
and a second

Section: Explanation:

QUESTION 7 HOTSPOT You create the following flow:



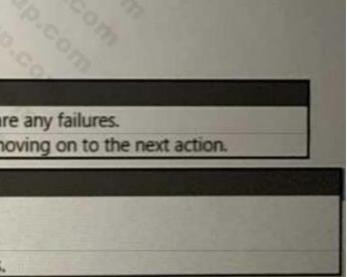


and the second second	rariable (D)	
Name	success of the second second second	5
Type	Boolean	4
value ?.	1 the x	1
C. The	the second of th	¢.
Do until	10 % 1 % 1 % 1 % 1 % 1 % 1 % 1 % 1 % 1 %	1
- Autors		
and the second second	x aquelto Via X	
Edit in advanced	x a equat to v a via x	
Edit in advanced Change limits	x a equat to v a via x	
Edi in advanced Dunge lenit	x a equat to v a via x	
Edit in advanced Change limits	x a equat to v a via x	

For each of the following statements, select Yes if the statement is true. Otherwise, select No. NOTE: Each correct selection is worth one point.

Hot Area:

wer Area	Pro On L Cary Con Lo Ch
Questions	CUMDS Response
What does the value 3 in the Count property represent?	The do until action will retry up to three times if there are The do until actions must succeed three times before more
What does the value PT15M in the Timeout property represent?	The do until must run for a minimum of 15 minutes. The flow cannot exceed 15 minutes of total run time. The do until will time out when it reaches 15 minutes.



Questions

Response

What does the value 3 in the Count property represent?

What does the value PT15M in the Timeout property represent?

The do until action will retry up to three times if there are any failures. The do until actions must succeed three times before moving on to the next action.

The do until must run for a minimum of 15 minutes. The flow cannot exceed 15 minutes of total run time. The do until will time out when it reaches 15 minutes.

Section:

Explanation:

QUESTION 8

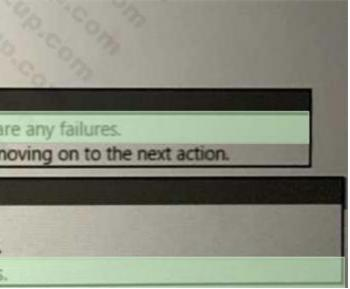
DRAG DROP

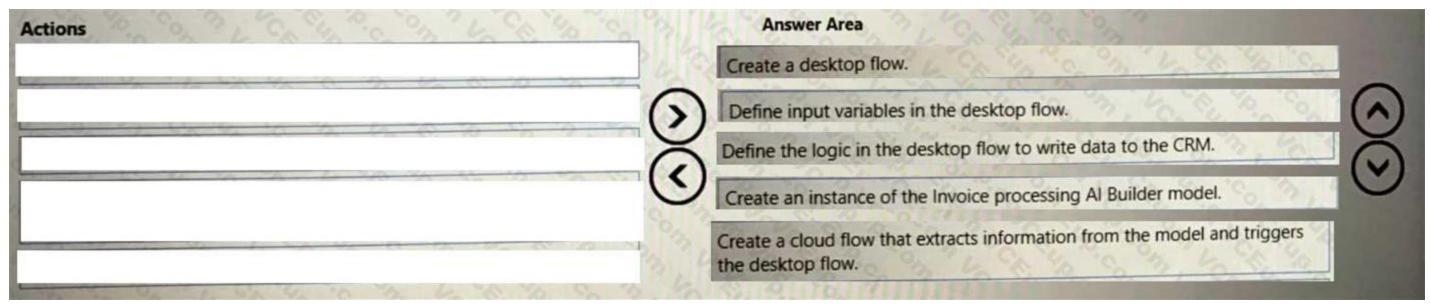
A company has a customer relationship management (CRM) application that runs on a virtual machine (VM) in Azure. The solution must automatically extract common invoice data from documents sent as email attachments and save the data to the company's CRM application. You need to design the solution.

In which order should you perform the actions? To answer, move all actions from the list of actions to the answer area and arrange them in the correct order.



Correct Answer:





Section:

Explanation:

QUESTION 9

HOTSPOT

Selector builder dumps Selectors Value Used Attribute Operator Pane 'Budget2022' Class. **XLDESK** 2 Equal to ~ Pane 'Sheet Budget' Enabled Equal to โกมต DataGrid Grid id. Equal to V Table 'BudgetData' Name Equal to V Data Item "A" 3" Ordinal Equal to Process Equal to 1 EXCEL » pane[Class="XLDESK"] > pane[Class="ExcelGrid"][IdS="Budget2022.xlsx"] > pane[Id@="Budget[0-9]""] > datagnd [id="Grid"] > table[Name^="BudgetData"] > dataitem[id="%'A'+Rowldx%"] Custom Update Cancel

You are creating a custo A company uses activity logging to measure performance for invoice processing. Users report that the data analytics department takes too long to manually analyze data. The company requires an automatic process to speed up activity log analysis and provide insights. You need to select the Microsoft Power Platform feature to meet the company requirement. Which feature should you select?

Questions

A user accidentally changes the name of the Microsoft Excel file to Final_Budget2022.xisx. Will the selector still work?

A Microsoft Excel file contains a worksheet with the name **Budget**. Will the selector be able to find the worksheet?

Which value will be extracted by using this selector?

A user needs to change the name of a table to **Budget2022** in a sheet. Which part of the selector must the user modify?

Answer Area:

Answer Area

Questions

A user accidentally changes the name of the Microsoft Excel file to Final_Budget2022.xlsx. Will the selector still work?

A Microsoft Excel file contains a worksheet with the name **Budget**. Will the selector be able to find the worksheet?

Which value will be extracted by using this selector?

A user needs to change the name of a table to Budget2022 in a sheet. Which part of the selector must the user modify?

No Yes No The value from cell A3. The value of a cell where the ID equals ARowldx. The value of any cell defined by Rowldx variable in column A. The value of any cell defined by the ARowldx variable in column A.

Response

Update both the pane ID in line 3 and table name in line 5. Update the pane ID in line 3. Update the table name in line 5.

Yes

Response	
Yes	and the
No	
Yes	1000
No	
The value from cell A3.	
The value from cell AS. The value of a cell where the ID equals ARowldx.	
The value of any cell defined by Rowldx variable in column A.	
The value of any cell defined by the ARowldx variable in column A.	
Update both the pane ID in line 3 and table name in line 5.	
Update the pane ID in line 3.	
Update the table name in line 5.	

Section:

Explanation:

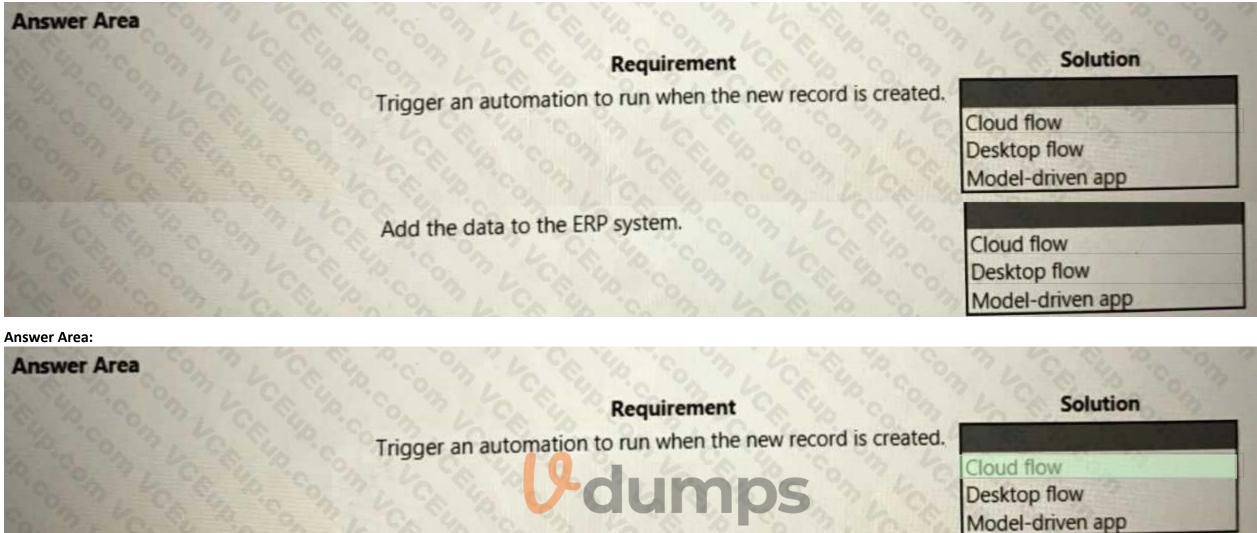
QUESTION 10

HOTSPOT

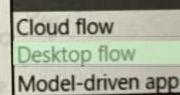
You are creating an automation for a company. When a new record is created in a Microsoft Dataverse table, the automation must add the same data to an enterprise resource planning (ERP) system. The ERP system does not have an API. You need to create the automation solution.

What should you use? To answer, select the appropriate options in the answer area.

NOTE: Each correct selection is worth one point.



Add the data to the ERP system.



Section: Explanation:

QUESTION 11

DRAG DROP

A company publishes a list of contacts each day as an HTML table on a web page. The company has a customer relationship management (CRM) application that runs on employee desktop devices. You need to implement an RPA solution that reads data from the HTML table and create records in the CRM application. Which four actions should you perform in sequence? To answer, move the appropriate actions from the list of actions to the answer area and arrange them in the correct order.

Select and Place:

w en app w en app

Actions

Answer area

Launch a new web browser instance.

Use the Get details of element on web page action to read data from the HTML table into a variable.

Use the Run application action to start the CRM application.

Use the Extract data from web page action to read data from the HTML table into a variable.

Use a dynamic selector to save data from the HTML table into a variable.

Use a For each loop to write data from the variable to the CRM application.




Correct Answer:

Actions	Answer area
Vaun	Answer area
Use the Get details of element on web page action to read data from the HTML table into a variable.	Use the Extract data from web particular table into a variable.
	Use the Run application action to
(Use a For each loop to write data
Use a dynamic selector to save data from the HTML table into a variable.	Contraction of the second
	10 CO 011
10 00 10 10 10 10 10 10 10 10 10 10 10 1	

Section: Explanation:

QUESTION 12



nce.

age action to read data from the HTML

to start the CRM application.

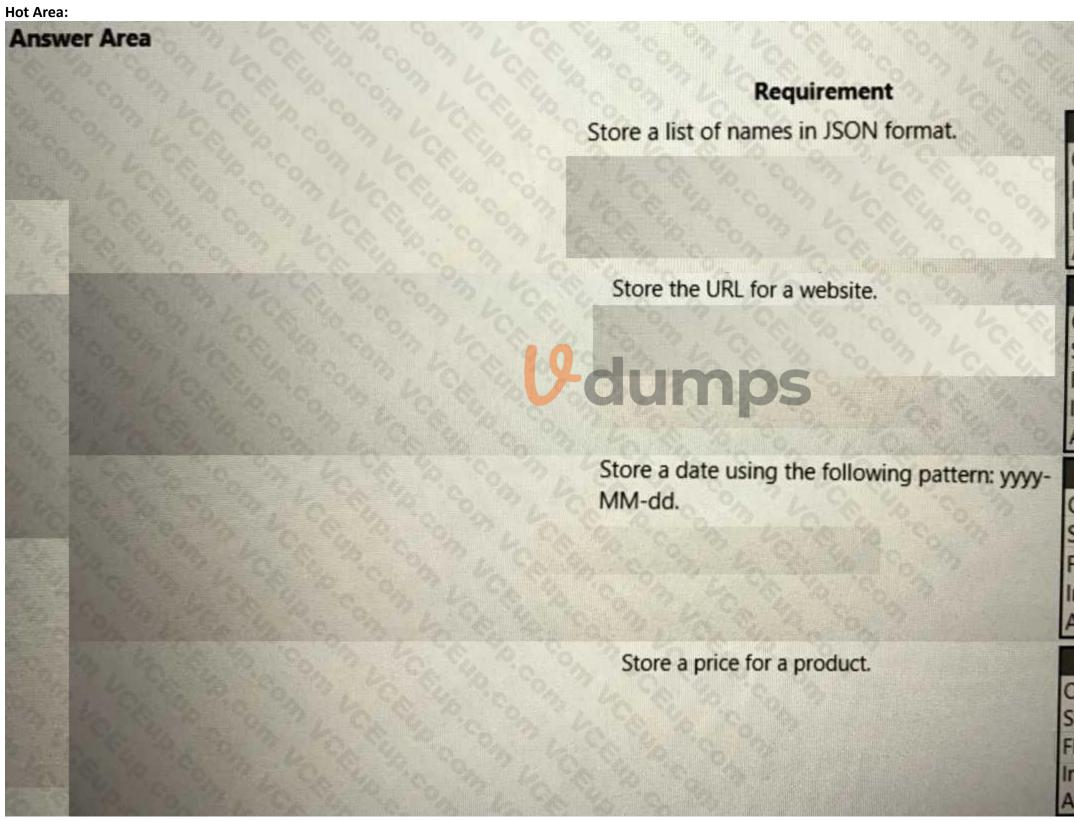
a from the variable to the CRM applicati

HOTSPOT

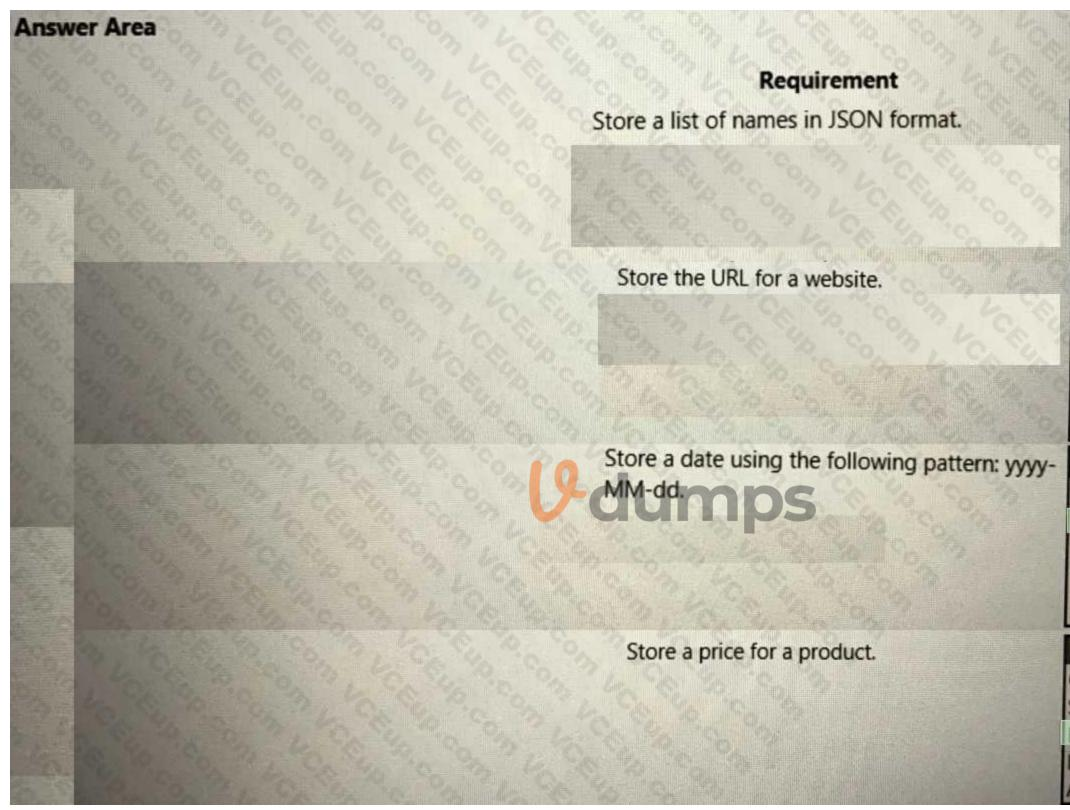
You develop automation solutions for a company.

You need to configure variables for a cloud flow solution.

Which types of variables should you use for each type of data? To answer, select the appropriate options in the answer area. NOTE: Each correct selection is worth one point.

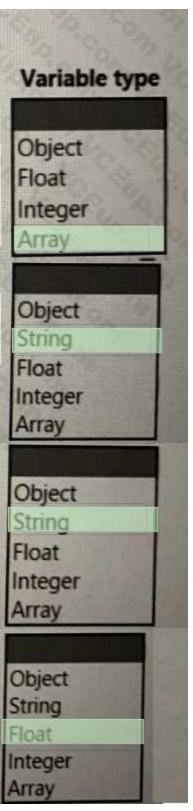


Variable	e type
Object Float Integer Array	Charles D.
Object String Float Integer Array	
Object String Float nteger Array	
Object tring loat nteger rray	



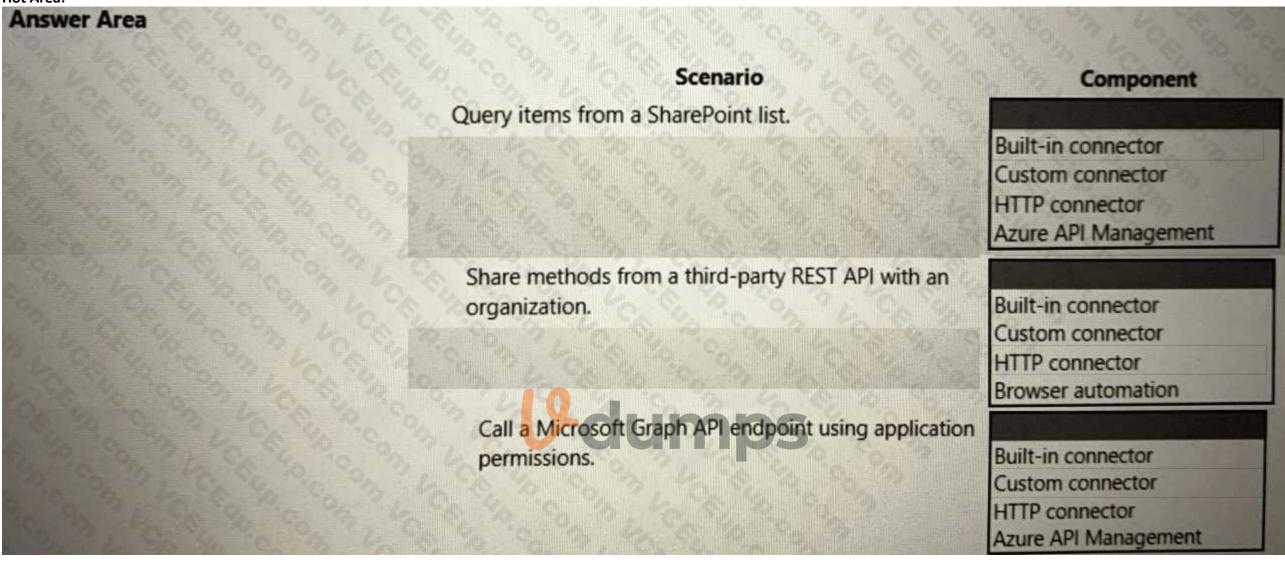
Section: Explanation:

QUESTION 13 HOTSPOT You are developing automation solutions for a company. You need to select the components to use for each scenario. You must minimize development efforts. Which methods should you use? To answer, select the appropriate options in the answer are a. NOTE: Each



correct selection is worth one point.

Hot Area:



Scenario

Query items from a SharePoint list.

Share methods from a third-party REST API with an organization.

Call a Microsoft Graph API endpoint using application permissions. dumps

Built-in connector Custom connector HTTP connector Azure API Management

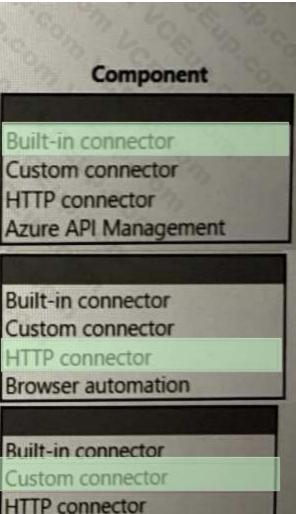
Section: Explanation:

QUESTION 14

HOTSPOT

You are developing a cloud flow.

The flow must be able to query several Azure endpoints and must use standard actions where possible. You need to configure the flow. Which actions should you use? To answer, select the appropriate options in the answer area. NOTE: Each correct selection is worth one point.



Requirement

Issue POST requests to the Microsoft Graph API by using application permissions.

Issue GET requests to the Microsoft Graph API by using delegated permissions.

Issue POST requests to Office 365 Management APIs by using delegated permissions.

Issue GET requests to the SharePoint REST API by using delegated permissions.

Issue POST requests to SharePoint REST API by using application permissions.

HTTP

HTTP with Azure AD

HTTP

HTTP with Azure AD Send an HTTP request to SharePoint

HTTP

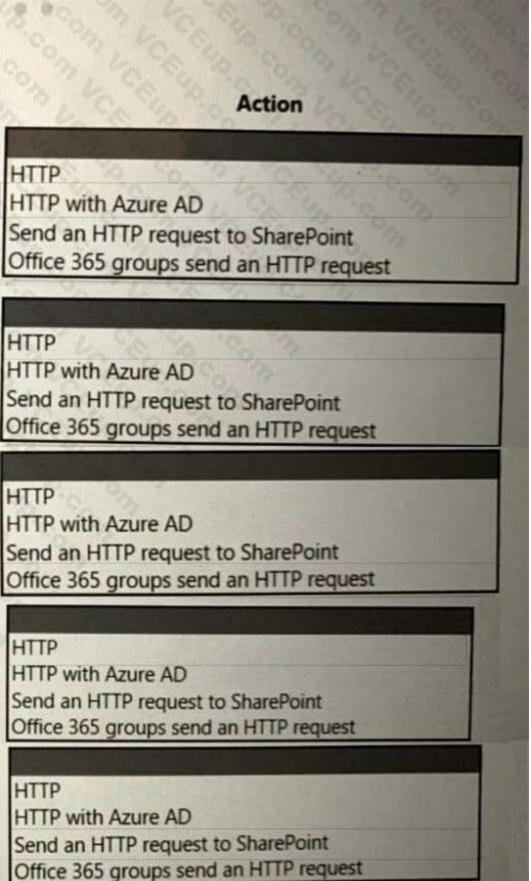
HTTP with Azure AD Send an HTTP request to SharePoint

HTTP

HTTP with Azure AD Send an HTTP request to SharePoint

HTTP

HTTP with Azure AD Send an HTTP request to SharePoint



Requirement

Issue POST requests to the Microsoft Graph API by using application permissions.

Issue GET requests to the Microsoft Graph API by using delegated permissions.

Issue POST requests to Office 365 Management APIs by using delegated permissions.

Issue GET requests to the SharePoint REST API by using delegated permissions.

Issue POST requests to SharePoint REST API by using application permissions.

HTTP

HTTP with Azure AD

HTTP

HTTP with Azure AD Send an HTTP request to SharePoint

HTTP

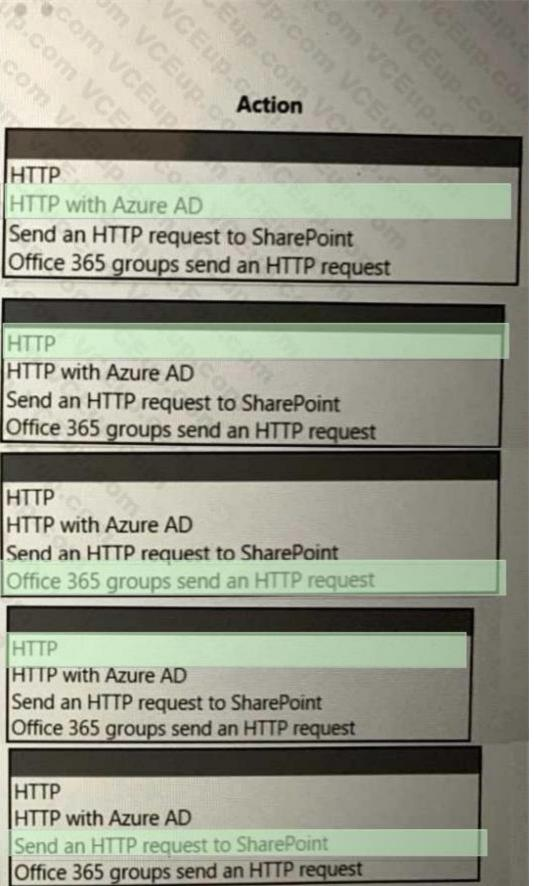
HTTP with Azure AD Send an HTTP request to SharePoint

HTTP

HTTP with Azure AD Send an HTTP request to SharePoint

HTTP HTTP with Azure AD Send an HTTP request to SharePoint

Section: Explanation:



QUESTION 15

DRAG DROP

You are developing automation solutions for a company.

You need to use an environment variable in a cloud flow.

Which three actions should you perform in sequence? To answer, move the appropriate actions from the list of actions to the answer area and arrange them in the correct order.

Select and Place:

Actions	Answer Area
Add an environment variable to a solution.	3 1 4 C 1 1 2 C 2 3 1 4 C C 4 2 C 2 C 2 C 2 C 2 C 2 C 2 C 2 C
Create a cloud flow in a solution.	$\langle \rangle$
Navigate to https://flow.microsoft.com.	O O
Navigate to https://admin.powerplatform.com.	
Select the desired environment variable.	2. 20 1 4 9 4 9 80 m
Correct Answer:	
Actions	Answer Area
Add an environment variable to a solution.	Navigate to https://admin.powerplatform.com
	Create a cloud flow in a solution.
Navigate to https://flow.microsoft.com.	Select the desired environment variable.

Section: Explanation:

QUESTION 16


HOTSPOT

You develop automation solutions for a company.

You need to share the solutions with other users.

Which actions should you use? To answer, select the appropriate options in the answer area.

NOTE: Each correct selection is worth one point.

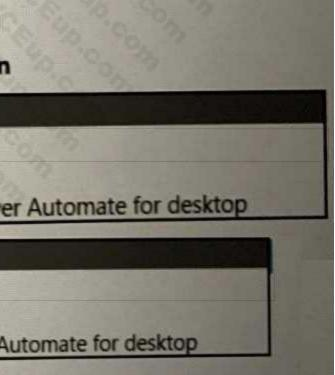


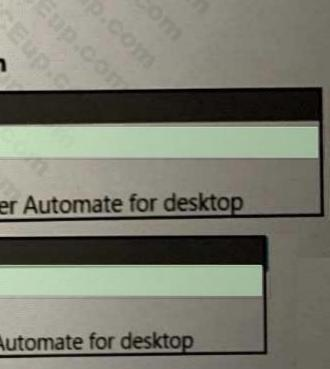
Answer Area	Co 40 . Co 03 4 Co	
	Flow type	Action
	Cloud flow	
		Power Automate portal only
		Power Automate Desktop only
		Either Power Automate portal or Power
	Desktop flow	Contraction and the second second second second
	Cally to by the Call	Power Automate portal only
		Power Automate Desktop only
		Either Power Automate portal or Power A

Stand Son 2 Lich	Flow type	Umps Action
the second to be to	Cloud flow	
10 10 10 10 10 10		Power Automate portal only
19 9 1 1 1 1 1 1 1 1 1 1 1 1 1 1 1 1 1		Power Automate Desktop only
Part Part Contraction		Either Power Automate portal or Power
A 15 8 12 12 50 11	Desktop flow	1/2 COLOR DE
A CALLER OF THE C	a to be to be	Power Automate portal only
Contraction of the Sec		Power Automate Desktop only
a second s		Either Power Automate portal or Power Au

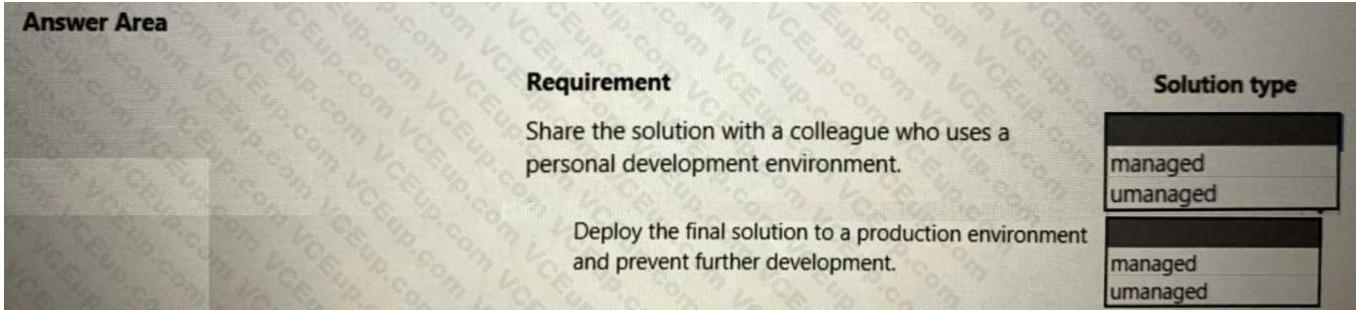
Section: Explanation:

QUESTION 17HOTSPOTYou develop automation solutions for a company.You need to package the solutions.What should you use? To answer, select the appropriate options in the answer are a. NOTE: Each correct selection is worth one point.






Hot Area:



Answer Area:



Requirement

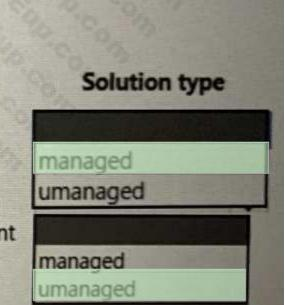
Share the solution with a colleague who uses a personal development environment.

Deploy the final solution to a production environment and prevent further development.

Section: Explanation:

QUESTION 18

HOTSPOT You are developing a new release for an automation solution. You need to use the right feature. Which feature should you use? To answer, select the appropriate options in the answer area. NOTE: Each correct selection is worth one point.



Scenario

Upgrade a single cloud flow from a solution.

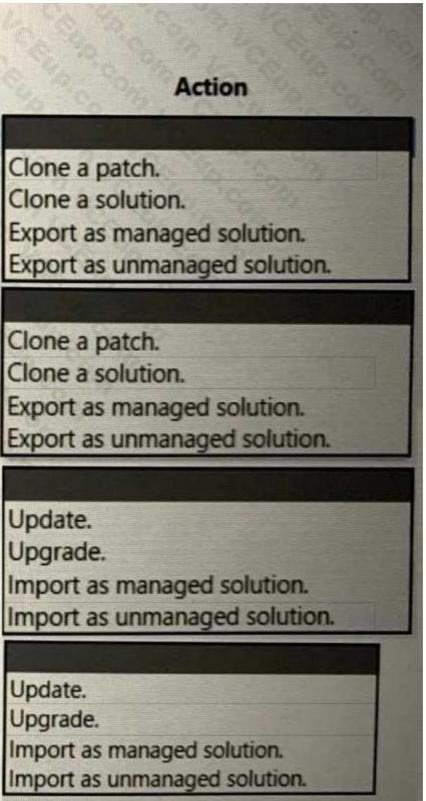
Release a new major version of a solution.

Synchronize solution components between development and production environments.

Overwrite a solution in a production environment.

Update. Upgrade.

Update. Upgrade.



Answer Area

Scenario

Upgrade a single cloud flow from a solution.

Release a new major version of a solution.

Synchronize solution components between development and production environments.

Overwrite a solution in a production environment.

Update. Upgrade.

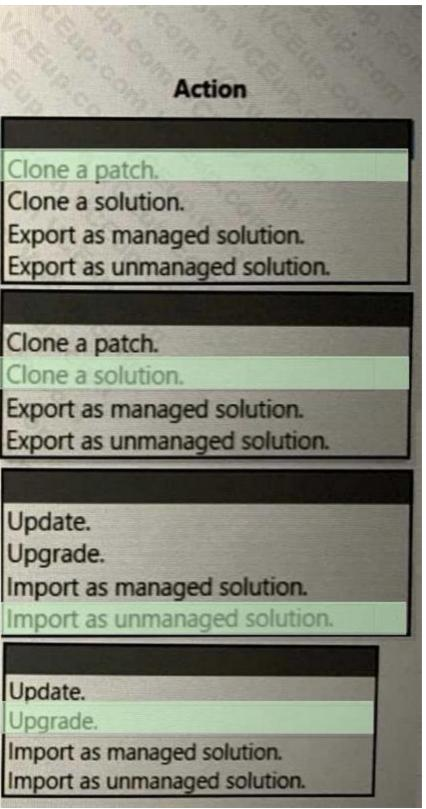
Update. Upgrade.

Section: **Explanation:**

QUESTION 19

DRAG DROP

You deploy a cloud flow to a production environment. You make changes to the cloud flow in a development environment You import the updated solution to the production environment. You observe that the cloud flow is not updated. You need to resolve the issue.




Which four actions should you perform in sequence? To answer, move the appropriate actions from the list of actions to the answer area and arrange them in the correct order.


Select and Place:

Actions	Answer Area
Remove all dependencies.	80 3 16 9 19 8 3 L 8 3 5 8 8
Show solution layers.	3 to seller to a to a to a to a
Select the cloud flow that was upgraded.	$\Box \bigcirc$
Show dependencies.	
Remove all unmanaged layers.	
In the production environment, navigate to the solution contents.	Son the Constant of the second
In the development environment, navigate to the solution contents.	A Contraction of the second
10 10 10 10 10 10 00 10 10 10 10 10 10 1	4 10 10 10 10
Correct Answer: Actions	aum Answer Area
Remove all dependencies.	In the production environment, navigate to the
	Select the cloud flow that was upgraded.
	Show solution layers.
Show dependencies.	Remove all unmanaged layers.
	a the set of the set of the set
In the development environment, navigate to the solution contents.	A Contraction of the second
10 - 20 - 20 - 20 - 20 - 20 - 20 - 40 - CO - 00 - 00 - 00 - 00 - 00 - 00 - 0	4 10 10 10 11

Section: Explanation:

QUESTION 20





DRAG DROP

A company has a business-critical desktop flow that runs on a single machine. The number of daily runs for the flow has significantly increased recently. Users report that the time required for the flow to complete is no longer acceptable.


You need to scale the solution.

Which four actions should you perform in sequence? To answer, move the appropriate actions from the list of actions to the answer area and arrange them in the correct order.

Select and Place:

Update the cloud flow connection.	Answer area
Sign into a machine and launch the Power Automate portal. Add the current machine to an existing group.	
Sign into every other machine and add the machines to the group.	
Launch the Power Automate machine runtime on one machine and add the machine to a group.	\odot
Provision new machines and install Power Automate for desktop on each machine.	S
Launch Power Automate for desktop on one machine and add the machine to a group.	Contraction of the second
Create a new group in the Power Automate portal and add all machines to the group.	lon lon

Correct Answer:



Actions	Answer area
	Provision new machines and machine.
	Sign into a machine and laur current machine to an existin
Launch the Power Automate machine runtime on one machine and add the machine to a group.	Sign into every other machine Update the cloud flow conn
	Con
Launch Power Automate for desktop on one machine and add the machine to a group.	Con and a second

Section: Explanation:

QUESTION 21

DRAG DROP

You are developing automation solutions for a company.

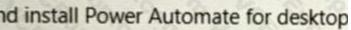
You plan to use Process advisor to gain a better understanding of business processes.

You need to select the process types to use to meet the company's requirements.

Which process types should you use? To answer, drag the appropriate process types to the correct requirements. Each process type may be used once, more than once, or not at all. You may need to drag the split bar between panes or scroll to view content.

NOTE: Each correct selection is worth one point.

Select and Place:



unch the Power Automate portal. Add ting group.

ine and add the machines to the grounnection.

Process types	Answer Area		
Process mining	and the second	Requirement	Process type
Task mining	3. 6. 9. 8. 9. 9. 1.	Identify and eliminate unnecessary process tasks.	Process type
Idsk mining	400 3 6 3, 40	Reduce total process time.	Process type
		Automate tasks that will accelerate processes and reduce human error.	Process type

Correct Answer:

Process types	Answer Area				
Process mining	and to the second	Requirement	Process type		
	and the second	Identify and eliminate unnecessary process tasks.	Task mining		
Task mining	260 6 3 3 h	Reduce total process time.	Process mining		
		Automate tasks that will accelerate processes and reduce human error.	Task mining		
Section: Explanation:	Park 9 7 5 7		d u	Imps	5

Section:

Explanation:

https://learn.microsoft.com/en-us/power-automate/process-advisor-overview

QUESTION 22

DRAG DROP

You are preparing to create a cloud flow that queries data from a SharePoint list.

You must use different SharePoint lists for the test and production environments.

You need to configure the flow to select the correct SharePoint list for the environment where you deploy the flow. Which five actions should you perform in sequence? To answer, move the appropriate actions from the list of actions to the answer area and arrange them in the correct order.

Select and Place:

Actions

Create new cloud flow in a solution and add a Get items action.

Choose a SharePoint site and list from available environmental variables.

In the solution, create a connection reference to SharePoint list.

Enter custom values for the target SharePoint site and list.

Create an environment variable where Data Type equals Data source and Parameter Type equals List.

Create an environment variable where Data Type equals Data source and Parameter Type equals Site.

Manually enter the names for the SharePoint site and list.

Select the target SharePoint site and list from a list of displayed values.

Correct Answer:

Actions A Constant A C	Co 4 " C 3 4 6 6 6 3, 4
	Create new cloud flow in a solution and add a Get items action.
	Create an environment variable where Data Type equals Data source Parameter Type equals Site.
In the solution, create a connection reference to SharePoint list.	Create an environment variable where Data Type equals Data sour Parameter Type equals List.
	Choose a SharePoint site and list from available environmental va
	Enter custom values for the target SharePoint site and list.
Manually enter the names for the SharePoint site and list.	Store on the Supression
Select the target SharePoint site and list from a list of displayed values.	a Contraction of the Contraction

Section:

Explanation:

Create a new cloud flow in a solution and add a Get items action. In the solution, create an environment variable where Data Type equals Data source and Parameter Type equals Site. This will store the SharePoint site URL as a variable. In the solution, create another environment variable where Data Source and Parameter Type equals List. This will store the SharePoint list name as a variable. Choose a SharePoint site and list from available environmental variables in the Get items action. You can use the parameters function to reference the variables by name. Enter custom values for the target SharePoint site and list in each environment where you deploy the flow. You can do this while importing the solution or by editing the environment variables.

QUESTION 23

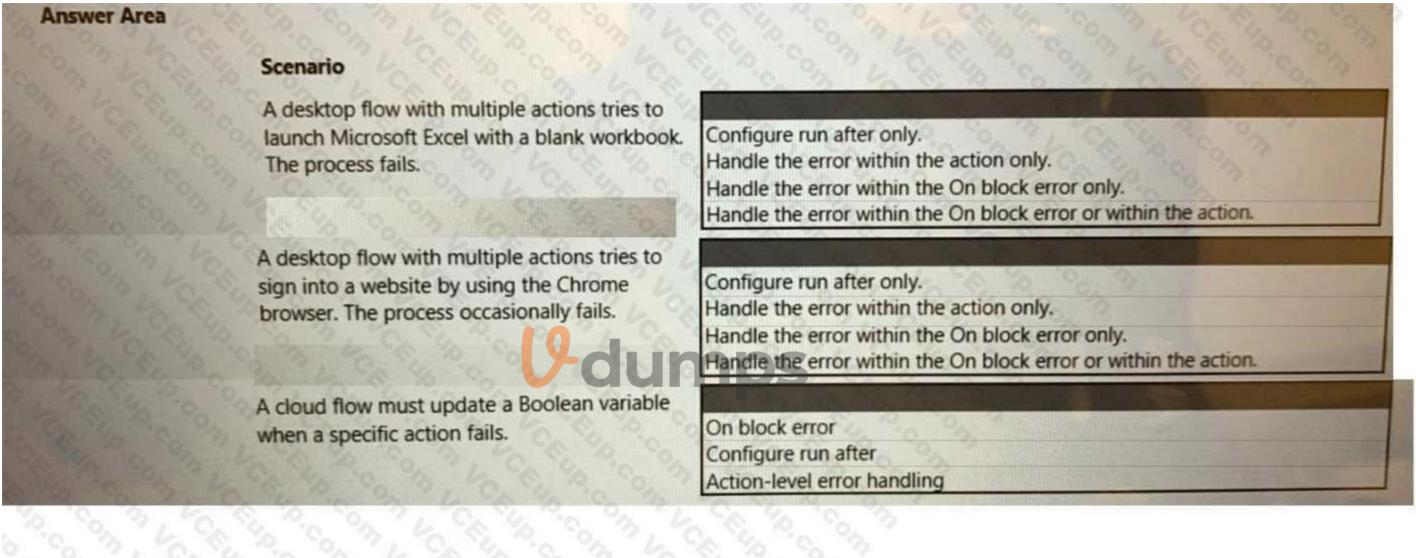


HOTSPOT

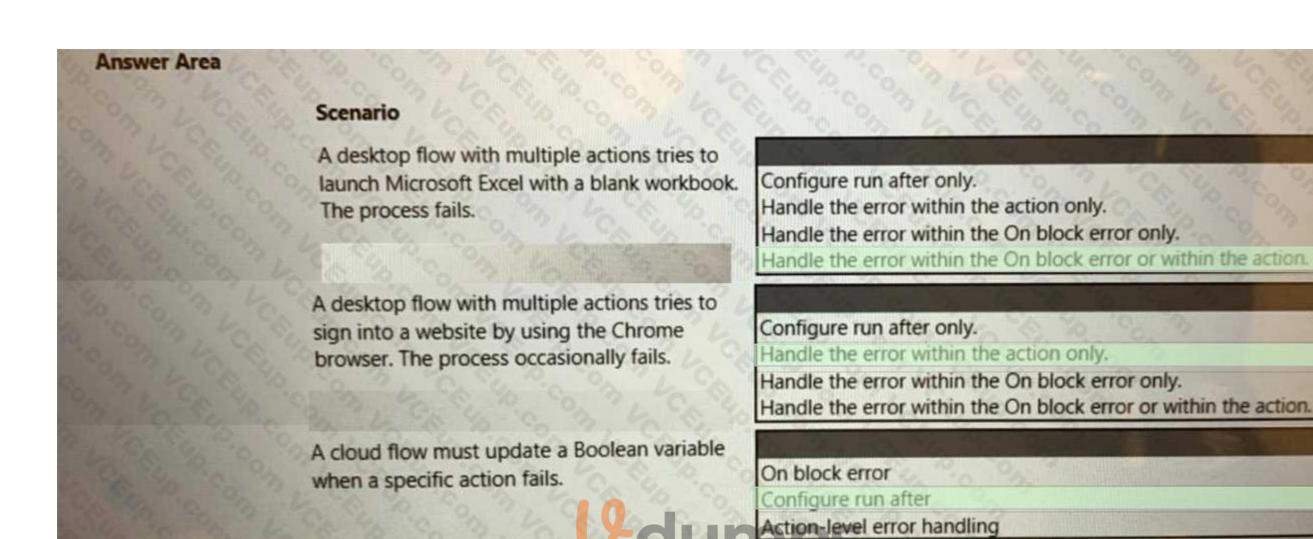
You are developing automation solutions for a company.

You need to select the appropriate error handling action for the following scenarios. Which actions should you use? To answer, select the appropriate options in the answer are a. NOTE: Each correct selection is worth one point.

Hot Area:



Answer Area:



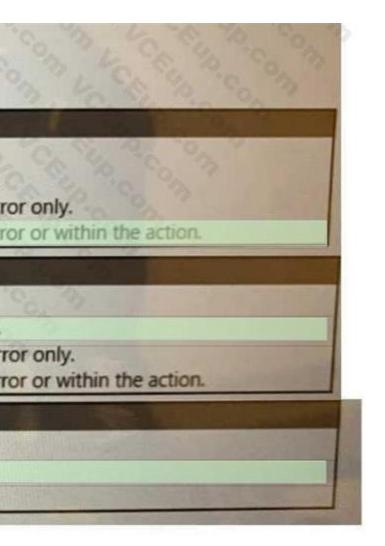
Section: Explanation:

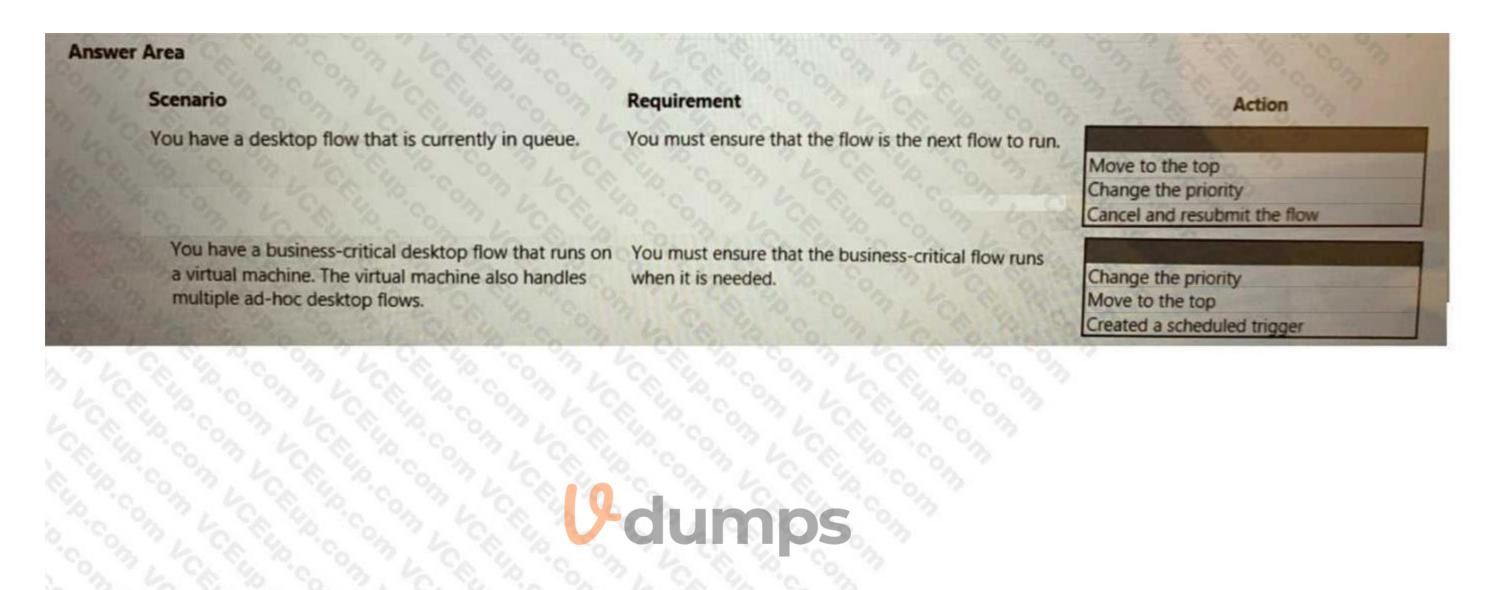
QUESTION 24

HOTSPOT You develop automation solutions for a company. You need to implement actions to meet the company's requirements. What should you do? To answer, select the appropriate options in the answer area. NOTE: Each correct selection is worth one point.

Hot Area:

IT Certification Exams - Questions & Answers | Vdumps.com





Answer Area:

Answer Area Scenario Requirement You have a desktop flow that is currently in queue. You must ensure that the flow is the next flow to run. You have a business-critical desktop flow that runs on a virtual machine. The virtual machine also handles multiple ad-hoc desktop flows. You must ensure that the business-critical flow runs when it is needed.

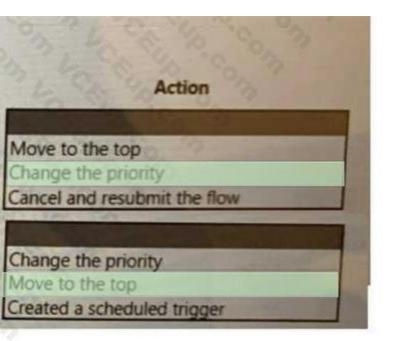
Section: Explanation:

QUESTION 25

DRAG DROP

You create a solution within a Microsoft Power Platform environment. The environment includes all connections required for the solution. You need to create a connection reference for the flows. Which four actions should you perform in sequence? To answer, move the appropriate actions from the list of actions to the answer area and arrange them in the order.

Select and Place:



Actions

Within the solution, select Add Existing and then connection references.

Within the solution, select New and then connection references.

Assign the connection reference to the relevant desktop flows within the solution.

Create a new connection for the connection reference.

Use the connection reference in the relevant cloud flows within the solution.

Assign an existing connection to the connection reference.

Select a connector to the connection references.

Correct Answer:

	Create a new connection for the connection reference.
Within the solution, select New and then connection references.	Assign the connection reference to the relevant desktop flows within the solution.
	Within the solution, select Add Existing and then connection references.
	Assign an existing connection to the connection reference.
Ise the connection reference in the relevant cloud flows within the olution.	Contraction of the second
elect a connector to the connection references.	and the set of the second

ンへ

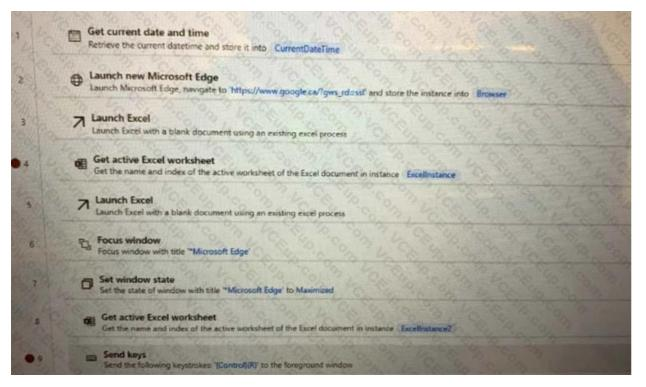
Section: Explanation:

QUESTION 26

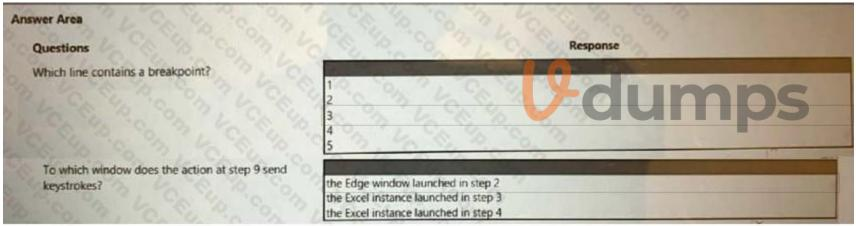
HOTSPOT You create the following flows:







Hot Area:



Answer Area:

Answer Area	10 00 00 00 00 00 00 00 00 00 00 00 00 0
Questions	Response
Which line contains a breakpoint?	1 2 3 4 5
To which window does the action at step 9 send keystrokes?	the Edge window launched in step 2 the Excel instance launched in step 3 the Excel instance launched in step 4

Section: Explanation:

QUESTION 27

DRAG DROP

You have a machine that runs an automation solution.


You need to move the machine to a different environment.

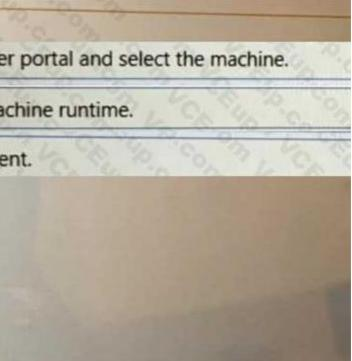
Which three actions should you perform in sequence? To answer, move the appropriate actions from the list of actions to the answer area and arrange them in the coned order.

Select and Place:

Actions	Answer area
Select the new environment.	Chip Con the Chip
Navigate to http://flow.microsoft.com/ and then select the connection.	
Select Refresh.	The Contraction of the
Select the existing environment.	$\underline{\mathcal{I}}$
Launch the Power Apps Maker portal and select the machine.	\mathbf{S}
	C 10 0. 2
Launch Power Automate – Machine runtime.	ns
orrect Answer:	DS
Launch Power Automate – Machine runtime.	DS Answer area
orrect Answer:	1 CA CA CA CA CA CA
orrect Answer: Actions	Answer area

Section: Explanation:





QUESTION 28

DRAG DROP

You are designing an automation that processes information from documents attached to emails.

You need to extract data from the attachments and insert the data into a custom Microsoft Dataverse table. Which five actions should you perform in sequence? To answer, move the appropriate actions from the list of actions to the answer

Select and Place:

Create an object detection model. Create a collection and add documents Create a collection and add document	Actions to the second s	4
Use the model in a desktop flow. Create a custom form processing model. Train and publish a model. Add extracted data to the Microsoft Dataverse table. Use the model in a cloud flow. Ourrect Answer: Actions Create an object detection model.	Create a collection and add documents to the collection.	Contraction Contraction
Create a custom form processing model. Train and publish a model. Add extracted data to the Microsoft Dataverse table. Use the model in a cloud flow. Create an object detection model. Create an object detection	Create an object detection model.	P. 1 6 6 40 00 m 40 6 40
Train and publish a model. Add extracted data to the Microsoft Dataverse table. Use the model in a cloud flow. Prrect Answer: Actions Create an object detection model. Create an object detection model. Create a custom form processing Create a collection and add docus Train and publish a model. Use the model in a desktop flow.	Use the model in a desktop flow.	
Add extracted data to the Microsoft Dataverse table. Use the model in a cloud flow. rrect Answer: ctions Create an object detection model. Create a custom form processing Create a cus	Create a custom form processing model.	Contraction of the Contraction
Use the model in a cloud flow. rrect Answer: Actions Create an object detection model. Create an object detection model. Create a collection and add documents Create a	Train and publish a model.	Support of the Support of the second
Actions Create an object detection model. Create an object detection model. Create an object detection model. Create a collection and add documents Create a collection and add document	Add extracted data to the Microsoft Dataverse table.	The Contraction Contraction
Create an object detection model. Create a custom form processing Create a collection and add docu Train and publish a model. Use the model in a desktop flow.	Use the model in a cloud flow.	Con L'CR Sup ? Con
Create an object detection model. Create a collection and add documents Create a collection an	Actions	lumps
Train and publish a model. Use the model in a desktop flow.		Create a custom form processing model.
Use the model in a desktop flow.	Create an object detection model.	Create a collection and add documents to the collection
		Train and publish a model.
		Use the model in a desktop flow.
Add extracted data to the Microso		Add extracted data to the Microsoft Dataverse table.
	Ise the model in a cloud flow.	and the start of the second
Use the model in a cloud flow.	ction:	

Section:

Explanation:

QUESTION 29 DRAG DROP A company plans to implement Al models to perform business processes.



You need to determine whether to use prebuilt or custom Al models.

Which type of model should you use for each scenario? To answer, drag the appropriate model types to the correct scenarios. Each model may be used once, more than once, or not at all. You may need to drag the split bar between panes or scroll to view content.

NOTE: Each correct selection is worth one point.

Select and Place:

Model types	Answer Area		6,3
Prebuilt	10. 00 10 CC 10	Scenario	Model type
Custom	7 9 6 6 9 9 9 9	Extract information from a receipt.	Model type
n 4 8 5 0	19, 19, 19, 19 m	Detect spam emails.	Model type
	3. 6. C. 3. C. 3. L	Identify the language used in a text document.	Model type
	10 10 00 h. 40	Extract information from tax documents.	Model type
Correct Answer:			
Model types	Answer Area		0,2
Prebuilt	6. 8 3. 6. 8. 4.	Scenario	Model type
Custom	7 9 0 1 9 9 9 0	Extract information from a receipt.	Prebuilt Contraction
The Color	- 3 10 Cr 12 Co 3	Detect spam emails.	Custom
	3. 6 6 3 6 3	Identify the language used in a text document.	Prebuilt

Extract information from tax documents.

Section: Explanation:

QUESTION 30

DRAG DROP

You plan to implement a data loss prevention (DLP) policy for a production environment.

You need to define the policy.

Which four actions should you perform in sequence? To answer, move the appropriate actions from the list of actions to the answer area and arrange them in the correct order.

Custom

Select and Place:

Actions	Answer area
Define the scope and add all environments to the policy.	Answer area
Classify and assign connectors.	- 10 Con 10 Con
Review and create the policy.	a contraction of the second
Define the scope and add the environment to the policy.	$\langle \rangle$
Name the policy,	Ő
Add new tenant rules.	

Correct Answer:

Actions	Answer area
Define the scope and add all environments to the policy.	Name the policy.
	Classify and assign connectors.
	Define the scope and add the envir
	Review and create the policy.
Add new tenant rules.	

Section:

Explanation:

QUESTION 31

HOTSPOT

You develop Power Automate flows for a company. You need to help users locate and run the flows. Where should you direct users to find the flows? To answer NOTE: Each correct selection is worth one point.

Hot Area:

Answer Area

Requirement

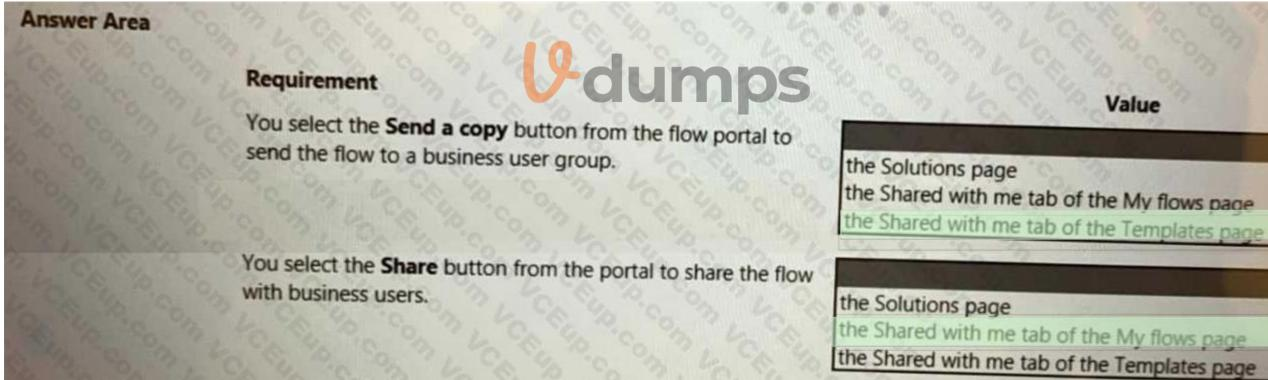
You select the Send a copy button from the flow portal to send the flow to a business user group.

You select the Share button from the portal to share the flow with business users.

the Solutions page the Shared with me tab of the My flows page

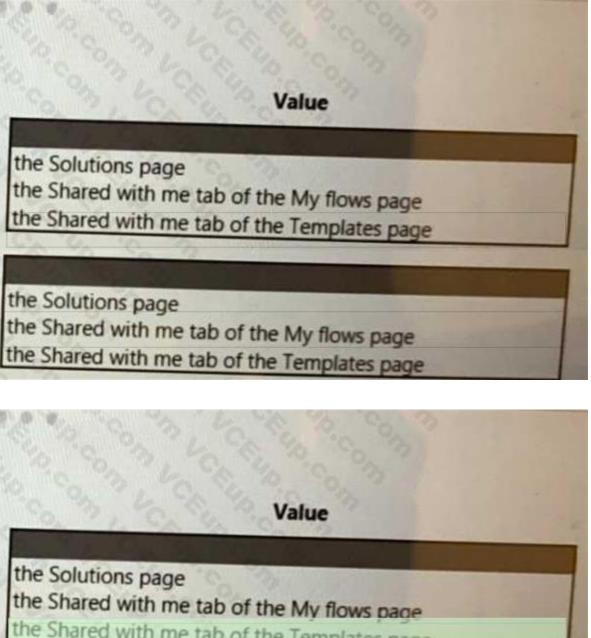
the Solutions page the Shared with me tab of the My flows page

Answer Area:



Section: **Explanation:**

QUESTION 32 DRAG DROP You develop a desktop flow for a company. You need to ensure that another user can modify the flow. Which three actions should you perform in sequence? To answer, move the appropriate actions from the order.



Select and Place:

Actions	1 Call of the Call of the Call	
Add people and select the co-owner access type.	C. 30 30 3 4 8 80 60 3	
Add people and select the user access type.		
Navigate to https://flow.microsoft.com.		
Select a flow and select Share.		
Launch Power Automate for desktop.	6 3 6 8 B. 6 9 10 54	

Correct Answer:

	Navigate to https://flow.microsoft.com.
dd people and select the user access type.	Select a flow and select Share.
	Add people and select the co-owner access type.

Section:

Explanation:

QUESTION 33

DRAG DROP

A user is evaluating the capabilities of both process mining and task mining.

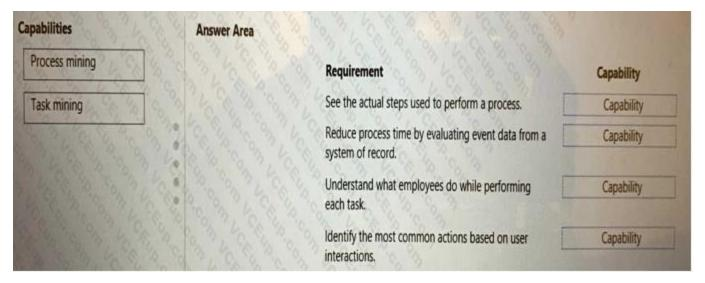
You need to determine when you should use process mining or task mining.

Which Process advisor capability should you use? To answer, drag the appropriate capabilities to the correct requirements. Each capability may be used once, more than once, or not at all. You may need to drag the split bar between panes or scroll to view content.

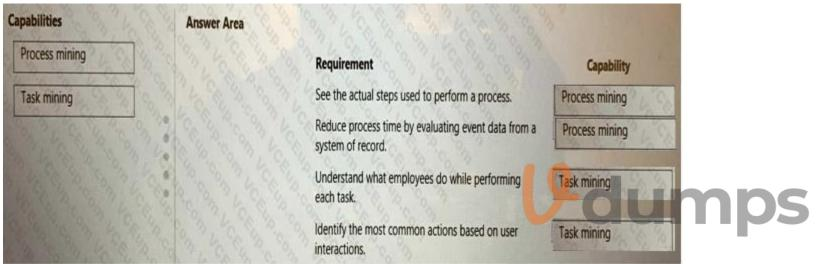
NOTE: Each correct selection is worth one point.

Select and Place:





Correct Answer:



Section: Explanation:

QUESTION 34

HOTSPOT You create the following flow:

x Initializ	e variable	····
*Name	success	
• Type	Boolean	~
Value	f_{κ} false ×	
Do unt		
(x) succe		fe true x
Edit in advance	ed mode	
Change limits	^	
Count		V dump
Count 3		Caumps
		aump

Use the drop-down menus to select the answer choice that completes each statement based on the information presented in the graphic. NOTE: Each correct selection is worth one point.

Hot Area: Answer Area

Questions	Response	
What does the value 3 in the Count property represent?	The do until action will retry up to three times if there are any failures.	Ŧ
	The do until action will retry up to three times if there are any failures.	
	The do until actions must succeed three times before moving on to the next action.	
What does the value PT15M in the Timeout property represent?	The do until will time out when it reaches 15 minutes.	
	The do until must run for a minimum of 15 minutes.	
	The flow cannot exceed 15 minutes of total run time.	
	The do until will time out when it reaches 15 minutes.	

Answer Area:

Answer Area

Questions

What does the value 3 in the Count property represent?

What does the value PT15M in the Timeout property represent?

Response

The do until action will retry up to three times if there are any failures.	•
The do until action will retry up to three times if there are any failures.	
he do until actions must succeed three times before moving on to the next action.	
The do until will time out when it reaches 15 minutes.	
The do until must run for a minimum of 15 minutes.	
The flow cannot exceed 15 minutes of total run time.	
The do until will time out when it reaches 15 minutes.	

Section: **Explanation:**

QUESTION 35

You are developing a power Automate desktop flow to process documentation. The flow has a variable bank account numbers. Users are able to view bank account number while the flow is tested. You need to ensure the bank account number are not visible in the flow.

Answer Area

What should you do?

A. Mark variables produced as disabled.

- B. Mark the variable as sensitive.
- C. Turn on Secure input in a cloud flow.
- D. Change the external name.

Correct Answer: C

Section:

QUESTION 36

DRAG DROP

You are designing a desktop automation solution.

You must ensure that the automation includes error handling. The solution requires the following logic:

If an action fail in the automation, the flow must be redirected to a different flow.

If a group of action often fail, a specific procedure must occur.

You need to select the error handling method to use for each requirement.

Which error handling method or configuration should use select? To answer, the appropriate error handling method or configuration to the requirement. Each error handling method or configuration may be used once, or not at all. You may need to drag the split bar between panes or scroll to view content.

Note: Each correct selection in worth one point.

Select and Place:

Error handling methods/configurations

Implement block-level handling.	
Retry the action.	
Continue the flow run.	
Run a subflow.	1

9 dumps

Requirement Error handling method/configuration If an action fails, redirect the flow to a different flow. If a group of actions often fails, a specific procedure must occur.

-	1
	2
	1

Correct Answer:

Error handling methods/configurations	Answer Area	
Retry the action.	Requirement If an action fails, redirect the flow to a different flow. If a group of actions often fails, a specific procedure must of	Error handling method/configuration Run a subflow. Implement block-level handling.

Section:



QUESTION 37

HOTSPOT

You are creating a custo A company uses activity logging to measure performance for invoice processing. Users report that the data analytics department takes too long to manually analyze data. The company requires an automatic process to speed up activity log analysis and provide insights. You need to select the Microsoft Power Platform feature to meet the company requirement. Which feature should you select?



- A. Set the solution version.
- B. Create the environment
- C. Delete the solution.
- D. Apply the solution upgrade.
- E. Import the solution

Correct Answer: A, D, E Section: